

North Carolina Comprehensive Cancer Control Plan

2014-2020

Preface

The North Carolina Comprehensive Cancer Control Plan 2014-2020: A Call to Action was developed by a large and diverse group dedicated to saving lives and improving the quality of life for North Carolinians affected by cancer. The effort to reduce the cancer burden in North Carolina will require a coordinated and collective effort of communities, public and private organizations and individuals. Representatives of the North Carolina Advisory Committee on Cancer Coordination and Control; North Carolina Cancer Partnership; North Carolina Department of Health and Human Services; Division of Public Health; Cancer Prevention and Control Branch and many others interested in reducing the cancer burden in North Carolina are listed in Appendix H.











5505 Six Forks Road • 1922 Mail Service Center • Raleigh, NC 27699 919 707 5300 main number • 919 870 4812 fax number

Dear Fellow North Carolinians:

We are pleased to share the North Carolina Comprehensive Cancer Control Plan 2014-2020: A Call to Action. Cancer has been the leading cause of death in North Carolina since 2009. We are all affected by cancer, and it has an enormous economic, physical and emotional impact on North Carolinians. The purpose of this Cancer Plan is to reduce the cancer burden in our state.

This Cancer Plan is organized using the cancer continuum: prevention, early detection, care and treatment and focuses on six specific cancers: lung, colorectal, breast, prostate, cervical and melanoma. It does not have detailed cancer information, so comprehensive references are provided in the Appendices. An interdisciplinary collaboration of professionals from across the state designed this plan to provide a framework for cancer prevention and control.

We hope that public health and healthcare agencies, community organizations and individuals across North Carolina will benefit from using this Cancer Plan as they work together to address cancer prevention and control. One part of the Plan entitled: "Everyone Has A Part to Play in the Fight Against Cancer" describes specific strategies for individuals, community organizations, schools, businesses, healthcare professionals and policy makers.

We hope you find the Cancer Plan useful in your efforts to make a difference in the fight against cancer in North Carolina.

Regards,

North Carolina Advisory Committee on Cancer Coordination and Control 5505 Six Forks Road Raleigh, NC 27609

Thomas Cohen, M.A.

M I S S I O N : To facilitate the reduction of cancer incidence and mortality for all North Carolinians, enhance statewide access to quality treatment and support services, and maximize quality of life for all North Carolina cancer survivors, patients, and their loved ones through educating and advising government officials, policy makers, public and private organizations, and the public.

N. C. DHHS is an equal opportunity employer and provider







Executive Summary

North Carolina Comprehensive Cancer Control Plan 2014-2020: A Call to Action (Cancer Plan) is a statewide blueprint for cancer prevention and control in North Carolina. The Cancer Plan was developed through a collaboration of an interdisciplinary team of individuals who devoted many hours to designing a plan that is specific to the particular needs of North Carolina. Cancer has been the leading cause of death in North Carolina since 2009. As such, it has a huge psychological, social and economic effect on individuals and the state.

The overarching purpose of the Cancer Plan is to reduce the morbidity and mortality associated with cancer in our state. There are five goals that are designed to help achieve this. They are preventing new cancers, detecting cancer at its earliest stages, treating all cancer patients with the most appropriate/effective therapy, enhancing the quality of life for every person affected by cancer and reducing cancer-related disparities in North Carolina. The six specific cancers that are the focus of this Cancer Plan are lung, colorectal, breast, prostate, melanoma and non-melanoma skin cancers and cervical cancer. In order to meet our goals, the Cancer Plan has specific objectives and strategies to address the cancer continuum and the six specific cancers. It also describes evaluation strategies to measure progress towards meeting our goals.

Prevention: The Cancer Plan focuses on behaviors, policies and environmental changes that can reduce North Carolinians' cancer risk. After describing the behaviors that place people at risk for cancer, the Cancer Plan provides guidance on ways to lower these risks by adopting healthy behaviors and promoting environmental changes. Recommendations made are for both individuals and organizations/systems.

Early Detection: The focus of early detection is on promoting and delivering cancer screenings based on the guidelines and recommendations of the N.C. Advisory Committee on Cancer Coordination and Control. An emphasis in this area is on reaching people most at risk and those with limited access to screenings.

Care and Treatment: The Cancer Plan provides guidance on ways to improve access to care, enhance care coordination and assure quality treatment for all cancer patients and their families. It describes professional and public education strategies that will provide information on patient navigation systems, cancer clinical trials and appropriate services for palliation and survivorship services.

Woven throughout this Cancer Plan are ways to address disparities in cancer among populations experiencing a disproportionate burden of disease, disability and death. It is critically important that we reach underserved populations with cancer prevention, early detection and treatment messages and services.



Everyone has a part in the fight against cancer. The grid on page 28 describes ways that individuals, community organizations, healthcare professionals and policy makers can help prevent, detect and treat cancer. It also suggests ways to advocate for policy changes that reduce the risks for cancer and promote good care for those with the disease.

This Call to Action is designed to address the barriers to cancer prevention and care while outlining a plan of action. The action plan will be implemented by a diverse partnership of North Carolina cancer programs, organizations and individuals in order to assure North Carolinians timely and equitable access to healthcare throughout the cancer care continuum. We hope you find this a useful tool.



Table of Contents

Introduction	I
North Carolina Cancer Burden	5
Unequal Burden in North Carolina	7
Access to Cancer Care	9
North Carolina Comprehensive Cancer Control Plan	11
Cancer Risk and Protective Factors	12
Poor Nutrition, Physical Inactivity, Overweight and Obesity	13
Tobacco Use and Exposure to Secondhand Smoke	15
Environmental Exposures	17
Ultraviolet Radiation Exposures	18
Viral Exposures	19
Alcohol Use	19
Cancer Prevention and Control Action Plan	20
Cancer Prevention	21
Early Detection	22
Cancer Care Continuum	23
Cancer Care	25
Cancer Survivorship	26
Everyone Has a Part in the Fight Against Cancer	23
N.C. Priority Cancers	32
Lung Cancer	33
Colorectal Cancer	34
Breast Cancer	35
Prostate Cancer	36
Cervical Cancer	37
Melanoma Skin Cancer	38
Cancer Surveillance	39
Cancer Plan Evaluation	40



Summary

References

4рр	pendices	
	Appendix A – North Carolina Cancer Prevention and Control Branch	47
	Appendix B – Scientific Information Resources	48
	Appendix C – Commission on Cancer Accredited Hospital Information and Maps	50
	Appendix D – Body Mass Index Chart	58
	Appendix E – North Carolina Table of Measurements	59
	Appendix F – North Carolina Cancer Maps	61
	Appendix G – Glossary	71
	Appendix H – North Carolina Cancer Plan Contributors	74

43

44



Introduction

The 2014-2020 North Carolina
Comprehensive Cancer Control Plan
(Cancer Plan) provides not only current
cancer information for North Carolina
but also provides a framework for action
to reduce the effects of cancer. Cancer
is a complicated disease with many
different signs and symptoms. Nearly
everyone knows someone who has been
affected by cancer – a friend, family
member, coworker or neighbor. Maybe
you have had cancer or have been a
caregiver for someone who has cancer.

According to the North Carolina Central Cancer Registry 2011 data, approximately 140 people in North Carolina are newly diagnosed with cancer every day. Another 50 people lose their lives daily to this disease ¹

The Cancer Plan is not intended to provide in-depth cancer information. This information can be found in the resources listed in the Appendices. Instead, it serves as a working guide to help public health and healthcare groups, community organizations, institutions, agencies and individuals across North Carolina work

together to address cancer prevention and control.

The purpose of the Cancer Plan is to reduce the cancer morbidity and mortality in North Carolina. The overarching goals are to prevent future cancers, detect cancer at its earliest stages, treat all cancer patients with the most appropriate and effective therapy, enhance the quality of life for every person affected by cancer and reduce cancer-related disparities in North Carolina.

Cancer Plan Organization

The Cancer Plan is organized using the cancer continuum: prevention, early detection and care and treatment. It also emphasizes six specific cancers:

- the four most **deadly** cancers (lung, colorectal, breast and prostate),
- the most common cancers (melanoma and non-melanoma skin cancers) and
- the cancer that can be prevented through vaccination and early detection: cervical cancer.

The sections have information specific to North Carolina and the priority cancers discussed. The Appendices contain detailed cancer information and resources. The Cancer Plan with accompanying information and a community brochure that can be copied and used locally, are available on the N.C. Division of Public Health, Chronic Disease and Injury Section Web site located at http://publichealth.nc.gov/chronicdiseaseandinjury.

History

North Carolina's commitment to cancer prevention and control dates back to 1945 when the leadership from the N.C. Medical Society and the American Cancer Society (ACS) worked with the North Carolina General Assembly to pass the Cancer Control Act of 1945. This legislation created the first Cancer Control Program in the nation and originally included funding to assist indigent cancer patients.

Legislation was passed in 1993 to create the N.C. Advisory Committee on Cancer Coordination and Control (Advisory Committee)



and the N.C. Comprehensive Cancer Program, which is part of the Cancer Prevention and Control Branch in the Chronic Disease and Injury Section, Division of Public Health, N.C. Department of Health and Human Services.

N.C. Advisory Committee on Cancer Coordination and Control

The mission of the Advisory Committee is to facilitate the reduction of cancer incidence and mortality in North Carolina and to enhance access to quality treatment and support services. It also recommends a coordinated. comprehensive cancer control plan to the Secretary of the N.C. Department of Health and Human Services There are five subcommittees made up of members of the Advisory Committee, the N.C. Cancer Partnership and the Cancer Prevention and Control Branch. The responsibilities of these subcommittees - Prevention; Early Detection: Care and Treatment: Legislation and Education and

Evaluation, Surveillance and Research – are listed below

Prevention Subcommittee

This subcommittee promotes healthy behaviors and environments that reduce the risk of developing cancer. Topics include nutrition and physical activity, tobacco prevention and control, ultraviolet radiation exposure, chemoprevention and genetic testing.

Early Detection Subcommittee

This subcommittee works to expand the appropriate use of proven cancer-related early detection methods and appropriate follow-up of abnormalities. Foci include colorectal, breast, cervical, prostate, skin and lung cancers.

Care and Treatment Subcommittee

This subcommittee addresses a continuum of services from cancer diagnosis to treatment, care, survivorship and palliative care. Tasks of the Care Subcommittee include identifying and reducing financial, geographic and other barriers to cancer diagnosis, treatment and healthcare services as well as pain control, patient navigation and survivorship.

Evaluation, Surveillance and Research Subcommittee

This subcommittee conducts an assessment of partners' activities in meeting the goals and objectives related to the Cancer Plan. The subcommittee provides surveillance in the monitoring and review of the data regarding the health of North Carolinians. This subcommittee also assists with research for position statements, provides data for the Cancer Plan and assists with writing white papers.

Legislation and Education Subcommittee

This subcommittee recommends policies on cancer-related issues. The subcommittee is made up of legislators and Advisory Committee members, with the Advisory Committee Co-Chair serving as an ex-officio member.

The subcommittees also may prepare position statements that are presented to the Advisory Committee.

The N.C. Cancer Prevention and Control Branch (Branch) provides staff for the Advisory Committee. (See Appendix A for Branch Information) The Branch



focuses on prevention, screening and early detection, treatment and survivorship, as well as education efforts. They emphasize the importance of evidence-based measures to ensure that effective programs and policies are implemented to make efficient use of limited resources.

N.C. Cancer Partnership

The N.C. Cancer Partnership, a larger group of interested cancer survivors, organizations, individuals and professionals assists the Advisory Committee with its work. All members of the Advisory Committee, N.C. Cancer Partnership and Branch will work toward implementation of this Cancer Plan.



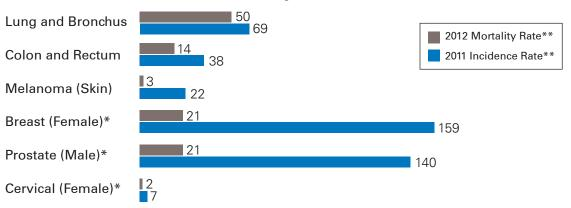


N.C. Cancer Burden and 2014-2020 Priorities

Cancer has been the leading cause of death in North Carolina since 2009.¹
Between 2008 and 2012, there were over 89,500 cancer deaths. Nearly 18,412 of those deaths occurred in 2012.¹ Nationally and in North Carolina, cancer is the leading cause of death among 45-64 year olds, and the second leading cause of death for people 65 and over.^{1,2} In 2010, the North Carolina age-adjusted death rate for cancer, 177.8 per 100,000, was higher than the 2010 national rate, 171.8 per 100,000.³ 2010 is the most recent national data.

Cancer has a huge economic effect on individuals, the state and the nation. According to the National Institutes of Health (NIH), total cancer care cost the United States an estimated \$125 billion in 2010.⁴ During the same period, the average cost per cancer case in North Carolina was \$41,401.⁵ This total does not account for indirect costs due to lost productivity from illness and premature death. It is estimated that in 2010 North Carolinians under the age of 75 lost an

Cancer Mortality and Incidence Rates



- Sex-specific rates cannot be compared to other cancer site rates because the denominators represent different populations.
- ** Rate per 100,000 population; Age-adjusted to US census NC Central Cancer Registry. Statistics and Reports.

average of 8.2 years of life due to cancer.⁶ (See Appendix F for a series of maps showing cancer mortality and incidence rates by county)

Priority Cancers

Lung cancer has been the leading cause of cancer deaths in North Carolina for over two decades. Between 2008 and 2012, over 27,000 deaths were due to lung cancer in North Carolina. Of those, nearly 5,454 lung cancer deaths occurred in 2012. According to the 2014 Surgeon General's Report, 87 percent of lung cancer deaths are preventable. Survival rates (20%) for lung cancers are poor.

ACS reports that lung cancer death rates began declining in 1991 in men and

in 2003 in women. From 2006 to 2010, rates decreased 2.9 percent per year in men and 1.4 percent per year in women. This gender difference in lung cancer deaths reflects historical differences in patterns of smoking uptake and cessation over the past 50 years.⁸

Colorectal cancer was the second leading cause of cancer deaths in North Carolina in 2012. There were 1,533 colorectal cancer deaths in 2012 and over 7,550 deaths from 2008-2012 in North Carolina. According to the 2012 Behavioral Risk Factor Surveillance System (BRFSS), 70.6 percent of North Carolina adults over age 50



report "ever having had a sigmoidoscopy or colonoscopy screening for colorectal cancer."9 It is estimated that between 2007 and 2011, about 40 out of every 100 deaths from late-stage colorectal cancer could have been prevented if all men and women aged 50 years or older were routinely screened.¹⁰

Breast cancer (female only) was the third leading cause of cancer deaths among North Carolina females in 2012. There were 1.286 female breast cancer deaths in 2012 and over 6,350 deaths from 2008-2012.1 According to the 2012 BRFSS, 66.6 percent of North Carolina women reported, "ever having had a mammogram."9 Between 2007 and 2011. 95 percent of women in North Carolina diagnosed in the earliest stage of breast cancer survived five years compared to 34 percent diagnosed in the advanced stages. Early detection saves lives 10

Pancreatic cancer was the fourth cause of North Carolina cancer deaths in 2012.¹ In 2012, there were 1,175 pancreatic cancer deaths. It is not included in this Cancer Plan since there currently

are no established guidelines for preventing pancreatic cancer and no screening tests.

Prostate cancer (male only) was the fifth leading cause of cancer deaths among males in North Carolina in 2012. There were 844 prostate cancer deaths in 2012 and over 4.350 deaths from 2008-2012 in the state ¹ Prostate cancer death rates have been decreasing since the early 1990s in men of all races and ethnicities, although they remain more than twice as high in African Americans as in any other racial or ethnic group.8 In 2012, 31.6 percent of men were told by a health professional of the advantages and disadvantages of a Prostate-Specific Antigen (PSA) test, a blood test used to check men for prostate cancer.9 Almost 60 percent (58.9 %) of men in the same group stated they had "ever had a PSA test."9

The two cancers discussed below are not in the top ten causes of cancer deaths in North Carolina but are important to North Carolinians for different reasons. Cervical cancer is included because it is preventable through the use of Human Papillomaviruses Vaccine (HPV). It can also be easily detected through screening and treated in early stages. Melanoma and other skin cancers are included because they are the most common cancers.

Cervical cancer (female only) was responsible for about 0.6 percent of all cancer deaths in North Carolina in 2012. There were 117 cervix uteri (cervical) cancer deaths in 2012 and over 560 deaths from 2008-2012 in N.C.¹ Cervical cancer can be prevented by HPV vaccine and detected through Pap test screening and the HPV test. If detected, early treatment of pre-cancerous conditions can prevent cervical cancer. In 2012, 35.5 percent of girls and 8.6 percent of boys ages 13-17 in North Carolina completed three or more doses of the HPV vaccine.¹¹¹

Melanoma skin cancer was responsible for 72.8 percent of all North Carolina skin cancer deaths in 2010. There were 289 melanoma cancer deaths in 2012 and over 1,479 deaths from 2008-2012 in the state. The rate of new melanoma diagnoses is rising rapidly—with an average increase of more than five percent per year from 1995 to 2011.¹

Childhood and Adolescent cancer

According to the National Cancer Institute (NCI), cancer is the leading cause of death by disease among United States children between infancy and age 14. The causes of most childhood cancers are unknown, and for the most part they cannot be prevented. The major types of childhood cancers are



leukemia, lymphoma, brain and other central nervous system tumors. These account for more than half of new cases of childhood cancer. White and Hispanic children are more likely than children from any other racial or ethnic groups to develop cancer. 12

Although cancer is not as common in adolescents and young adults (AYA) as in adults, there are certain cancers that affect this group. These include lymphoma thyroid, brain and central nervous system cancers. AYA cancer patients are a special group with unique challenges. Among those are the need for school and career counseling, fertility counseling and fertility protecting services, genetic counseling and AYA-specific psychosocial support. 13

Unequal Burden in North Carolina

Health Disparities

NCI defines health disparities as differences in the incidence, prevalence, mortality and survival of a disease and the related adverse health conditions that exist among specific population groups including:

- racial and ethnic minorities;
- residents of rural areas including Southern Appalachia;
- lesbian, gay, bisexual and transgender people,
- older people,
- people with disabilities;
- people with low incomes and
- people who are uninsured.⁴

Across all chronic health conditions, health disparities exist. Cancer is no different. It is critical to work effectively with communities to eliminate all disparities. This Cancer Plan addresses disparities in cancer among populations experiencing a disproportionate burden of disease,

disability and death through prevention, early detection, care and treatment.

Health Equity

Health equity occurs when every person has the opportunity to attain his or her full health capability and no one is blocked from achieving this capability because of his or her social position or circumstances. ¹⁶ The World Health Organization states, "These circumstances are shaped by the distribution of money, power and resources, which are themselves influenced by policy choices." ¹⁷ The goal is to achieve the highest level of health possible for all groups. Research shows health outcomes for minorities –

North Carolina Cancer Incidence and Mortality Rates by Race and Gender per 100,000 Population Age-Adjusted to the 2000 US Census**

	White Males	White Females	Minority Males	Minority Females	Total
Cancer Mortality Rate 2012 ¹⁴	203.1	138.5	245.3	155.4	170.5
Cancer Incidence Rate 2011 ¹⁵	521.9	444.4	550.6	424.2	476.7

^{**} Note: The N.C. State Center for Health Statistics often publishes data by race for only two groups: white and minority. The State Center recognizes and appreciates the various population groups in North Carolina and the need for more details on race. A number of factors have hampered efforts to obtain accurate data on minority populations.



African Americans, American Indians and Hispanic/Latinos — are worse than for Whites. Social and economic factors such as income, education, racism, housing, employment, food accessibility, transportation and the environment are key components in determining an individual's health status. Therefore, it is necessary to address these underlying factors in order to improve the health status of individuals and eliminate health disparities.

Health Equity Recommendations

These health equity recommendations to reduce health disparities in general are adapted from the Centers for Disease Control and Prevention (CDC) and the National Association of County and City Health Officials ¹⁸

☐ Identify/build strategic partnerships with community organizations in a variety of settings to address social determinants of health such as employment, transportation, housing and public policy initiatives.

- **Build** community empowerment to address health disparities at the local level.
- ☐ **Encourage** alternative ways of thinking about public health practice, such as dialogues on the impact of structural racism on health
- Advocate, encourage and support diversity within the workforce at all levels and positions.
- ☐ **Increase** funding for the development of initiatives for addressing health disparities and creating health equity.

Specific Cancer Recommendations

The following recommendations are designed to specifically reduce disparities in cancer.

- ☐ **Improve** early detection through routine screenings.
- ☐ **Implement** evidence-based community interventions designed to improve the health of minority populations.

- ☐ **Use** a variety of culturally competent media to market cancer information to diverse populations in a variety of settings.
- ☐ **Educate** about the benefits of increased access to care for underserved populations to include:
 - healthcare coverage,
 - increased funding for preventive screening programs, such as Breast and Cervical Cancer Control Programs (BCCCP) and colorectal screening programs and
 - increased access to nutrient dense foods through the elimination of food deserts.
- □ Develop research projects to study the differences in participation in, and results from, cancer prevention and care clinical trials between minority/ ethnic and other population groups.
- ☐ **Increase** funding for preventive cancer screening programs.
- ☐ **Increase** access to nutrient dense foods through the elimination of food deserts.

Access to Cancer Care

Differences in survival between population groups are influenced by many different factors

Lack of Medical Coverage

People with little or no health insurance coverage have a serious problem getting care. The North Carolina Institute of Medicine report, *Healthy North Carolina 2020* states there are an estimated 1.7 million uninsured individuals under the age of 65 living in North Carolina. People with little or no health insurance are more likely to be diagnosed with cancer at later stages and, thus, have less chance of cancer survival.

Unequal Access to Cancer Prevention, Early Detection and Treatment

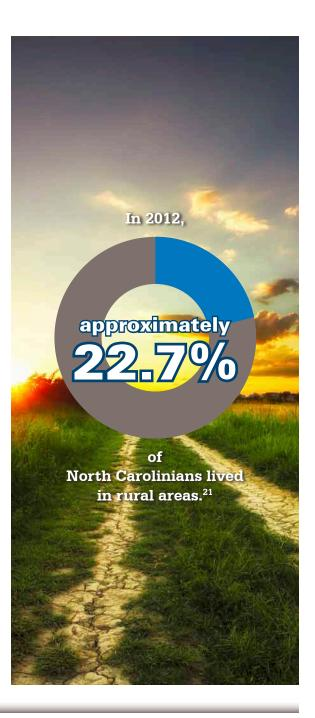
Many North Carolinians face additional financial and physical barriers to receiving preventive health care and health education as well as treatment for existing health problems.

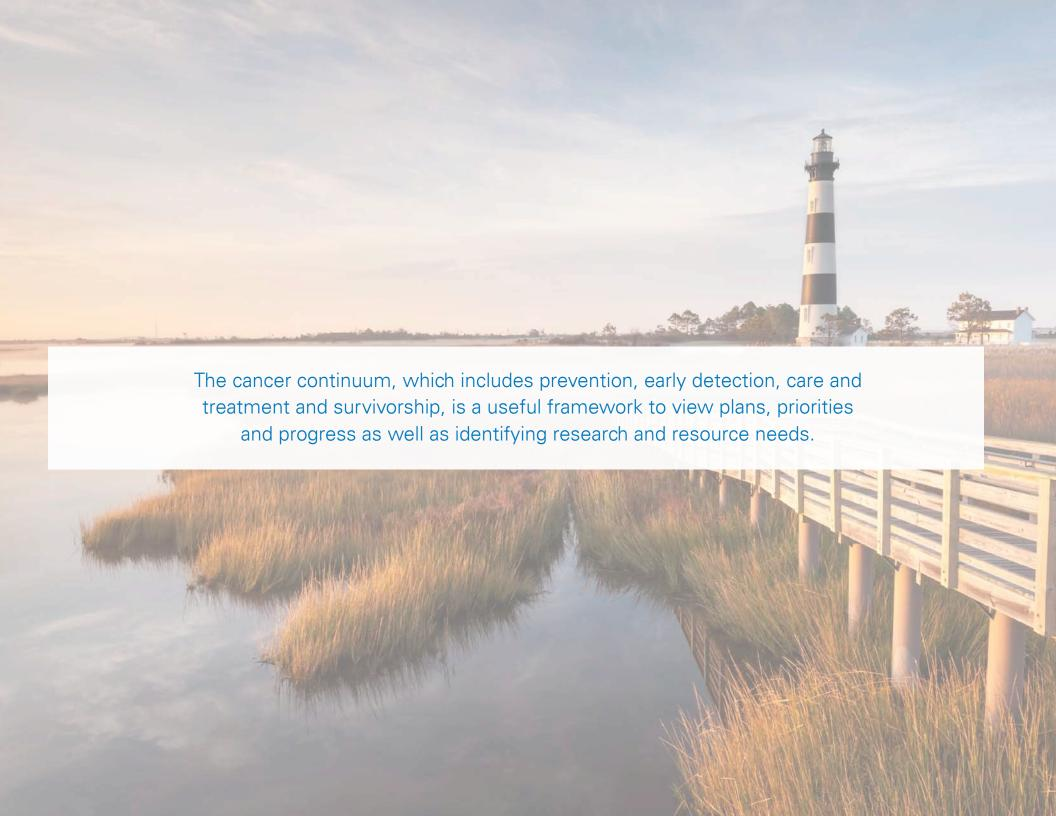
Lack of transportation and insufficient resources are major barriers to health care in North Carolina's rural communities where access to primary care physicians may be very limited.

The United States Census Bureau reports that between 2008 and 2012, 16.8 percent of North Carolinians were living in households whose income was at or below the federal poverty level.²⁰

In 2012, approximately 22.7 percent of North Carolinians lived in rural areas. 21 Many cancer centers and doctors across North Carolina provide cancer care and treatment to rural patients close to home. However, the need for specialized care or treatment away from home is needed sometimes for rare kinds of cancer or late-stage cancers. North Carolina has several nationally recognized cancer centers that can give that specialized care. However, care at these centers often requires traveling long distances, a particular challenge for low-income people.

(See Appendix C for information on cancer hospitals)







North Carolina Comprehensive Cancer Control Plan

The Cancer Plan is designed to address the barriers to cancer prevention and care while outlining a plan of action for cancer programs, community organizations, policy makers and individual North Carolinians.

Prevent new cancers.
Detect cancer at its earliest stages.
Treat all cancer patients with the most appropriate/effective therapy.
Enhance the quality of life for every person affected by cancer.
Reduce cancer-related disparities in North Carolina.

In order to meet these goals, the Cancer Plan has specific objectives and strategies to address the cancer continuum, the six specific cancers, cancer surveillance and plan evaluation.

The cancer continuum, which includes prevention, early detection, care and treatment and survivorship, is a useful framework to view plans, priorities and progress, as well as identifying research and resource needs.

The Action Plan will be implemented by a diverse partnership of North Carolina cancer programs, organizations and individuals in order to assure North Carolinians timely and equitable access to healthcare throughout the cancer care continuum.

The overarching goals of the Cancer Plan are:



Cancer Risk and Protective Factors

Risk Factors

Risk factors increase a person's chances of developing cancers. In addition to the risk factors listed in the chart, additional factors are growing older and gender. Risk factors such as growing older, gender and family history of cancer are beyond a person's control. However, knowledge of family history may help with early detection of cancers with a strong genetic link. Cancers known to run in families include melanoma skin cancer and cancers of the breast, ovary, prostate and colon.

Protective Factors

For cancers without a known genetic link, a person can significantly lower his or her risk by adopting protective healthy behaviors and improving the environments where he or she lives. Both risk and protective factors are discussed in the following pages.

Specific Risk Factors' Relationship to Priority Cancers

	Lung	Colorectal	Breast	Prostate	Cervical	Skin
Family History						
Tobacco Use						
Unhealthy Lifestyles						
Environmental Toxins						
Alcohol Use						
Ultraviolet Exposure						
Viruses						



About one third of the most common cancers in the United States can be prevented by a healthy diet, physical activity and weight management according to the American Institute of Cancer Research.²²

Overweight and Obesity

The percentage of overweight and obese adults and children has increased markedly over the past few decades. In North Carolina, more than two-thirds of adults are overweight or obese.²⁴

Almost one third of North Carolina's children ages 10 to 17 are overweight or obese. High rates of overweight and obesity in the state and nation cause decreases in life expectancy, productivity and quality of life.

A healthy weight depends on a person's height so recommendations for a healthy weight are often expressed in terms of body mass index (BMI). BMI is a number that is calculated using both weight and height.

(See Appendix D for Body Mass Index Chart)

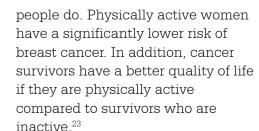
Poor Nutrition, Physical Inactivity and/or Overweight/Obesity increases the risk for these cancers:²²

breast prostate
liver colorectal
esophageal kidney
stomach lung
pancreas
endometrial (uterine)
mouth, pharyngeal
and laryngeal

In general, the higher the number, the more body fat a person has, although there are exceptions. BMI in a range from 18.5 to 24.9 is considered healthy. Persons who have a BMI range from 25.0 to 29.9 are considered overweight. A BMI of 30 or greater indicates that the person is obese.⁷

Physical Activity and Healthy Eating

Physical activity and healthy eating are risk factors for cancer independent of healthy weight. The 2008 Physical Activity
Guidelines for Americans notes that physically active people have a significantly lower risk of colon cancer than inactive



The American Institute for Cancer Research recommends meeting physical activity and healthy eating recommendations in addition to maintaining a healthy body weight.²²

All adults should avoid inactivity. Some physical activity is better than none at all.







Core Behaviors to Reduce Overweight and Obesity²⁵

Increase Physical Activity

A pattern of regular physical activity beginning in childhood or adolescence is critical for lifelong weight management. Physical activity burns calories both during and after activity. Physical activity should consist of not only aerobic activities that get the heart pumping, such as walking or bicycling, but also activity that strengthens muscles and bones and increases flexibility.

Eat More Fruit and Vegetables

Fresh fruits and vegetables are low in calories and high in vitamins, minerals, fiber and antioxidants. A diet with lots of fruits and vegetables is higher in volume and fiber while being lower in calories.

Eat Less Red and Processed Meats

High intake of processed meats such as bacon, sausage, lunchmeats and hot dogs are linked to an increase in colorectal cancer incidence and mortality. Prepare meats by baking, broiling or poaching rather than by frying or chargrilling. Cooking meats at high temperatures can cause the formation of toxins that have been shown to cause cancer in animals.

Drink Less Sugar-Sweetened Beverages

Reduce the number of sugar-sweetened beverages, including soda, sweet tea, energy drinks and sports drinks. These beverages provide calories with little or no nutritional value.

Decrease Television Viewing and Screen Time

Reduce television and screen time so there is more time for physical activity. This also reduces exposure to advertisements for foods that are high in fat and sugar.

Eat Less Energy-Dense Foods

Reduce the number of calorie-rich foods such as packaged snack foods; frosted cakes, cookies and candies; cheeseburgers; fried chicken; French fries and doughnuts. Foods that are energy-dense contain a large number of calories, mostly from fat and sugar. Decreasing the portion sizes of these foods reduces calories

Adult Physical Activity Guidelines

- Adults should do at least 2½ hours (150 minutes) of moderate-intensity or 1¼ hours (75 minutes) of vigorous-intensity aerobic physical activity per week.
- Adults should also do muscle-strengthening activities that are moderate or high intensity and involve all major muscle groups on 2 or more days a week.

Note: U.S. Department of Health and Human Services, 2008 Physical Activity Guidelines for Americans

Encourage Breastfeeding

Promote breastfeeding to increase healthy nutrition for infants, and decrease the risk of childhood obesity. Some studies suggest that breastfeeding may slightly lower breast cancer risk in mothers.

(For additional North Carolina information see North Carolina's Plan to Address Obesity: Healthy Weight and Healthy Communities 2013-2020 at http://www.eatsmartmovemorenc.com/ESMMPlan/ESMMPlan.html)



Tobacco use is the number one preventable cause of premature death and disease in North Carolina and the nation. Annual North Carolina medical costs incurred from smoking are \$3.8 billion.¹

In the United States, tobacco use is responsible for:

- nearly 20 percent of all deaths,
- at least 30 percent of all cancer deaths and
- 87 percent of lung cancer deaths.8

Smoking

In North Carolina, more than 12,200 people die each year due to smoking. Lung cancer is the leading cause of cancer death in North Carolina and the United States for both men and women.¹

Survival rates

Survival rates for lung cancer are among the lowest of all cancers despite medical developments in its diagnosis and treatment. The national five-year survival rate for lung cancer in 2003-2009 was

Tobacco use increases cancer risk for:8

lung stomach colon/rectum liver

breast head/neck

prostate pancreas

bladder kidney skin ovarian

cervix uterus

acute myeloid leukemia

17 percent, a rate that has barely changed for more than 20 years.⁸ In North Carolina, the five-year observed survival rate for lung cancer is 20 percent.¹

Other tobacco products

Smokeless tobacco users have an increased risk of developing cancer of the oral cavity. There is no known safe form of tobacco use including e-cigarettes, snuff, chewing tobacco, cigars and hookahs.

Secondhand smoke

Nonsmokers die from lung cancer and heart disease and hundreds of thousands of children suffer from respiratory infections



because of exposure to secondhand smoke. There is no risk-free level of exposure to secondhand smoke. Thus, for every one person who dies from smoking, 20 more suffer at least one serious tobacco-related illness.²⁶

Protection from Tobacco Exposure

Protect and promote the health of everyone by reducing tobacco use and exposure to secondhand smoke. This will reduce cancer incidence and prevalence, as well as help North Carolinians live longer, be more productive and have happier lives.

Key Strategies

Protect people from tobacco smoke

Create more smoke-free/tobaccofree spaces where people live, work, play and learn.

☐ Maintain a statewide smoke-free law for all North Carolina restaurants and bars.



- ☐ Build support for the adoption of a comprehensive smoke-free law that protects all workers from exposure to secondhand smoke.
- ☐ Promote smoke-free and tobacco-free local regulations.
- ☐ Promote tobacco-free colleges and community colleges.
- ☐ Maintain North Carolina's tobacco-free schools and hospitals.
- ☐ Promote smoke-free multi-unit housing in North Carolina.

Offer help to quit tobacco use

Encourage people who use any type of tobacco products to quit.

☐ Increase the number of healthcare systems that adopt clinical practice guidelines for treating tobacco use dependence, and make it a systematic part of clinical assessment, much like a vital sign.



1-800-QUIT-NOW

- ☐ Promote QuitlineNC (1-800-QuitNow or 1-800-784-8669) and www.QuitlineNC.com for all N.C. tobacco users who want to quit.
- ☐ Educate about the need for increased funding for QuitlineNC, so that evidence-based nicotine replacement therapy will be available for all QuitlineNC users who want to quit tobacco.

Warn people about the dangers of tobacco use

☐ Promote evidence-based media campaigns and local interventions that educate about the harms and addictiveness of tobacco use, the dangers of secondhand smoke and the best practices to reduce tobacco use.

☐ Educate about the need for recurring state funding for a statewide media campaign to educate North Carolinians, particularly youth, about the harmful effects of tobacco use

Enforce bans on tobacco advertising, promotion and sponsorship

- ☐ Maintain compliance with the NC
 Youth Access to Tobacco law so
 that North Carolina meets federal
 requirements to keep youth tobacco
 sales rates below 10 percent.
- ☐ Maintain activity under contract with the FDA to enforce the North Carolina's requirements of the Family Smoking Prevention and Tobacco Control Act.

Raise the price of tobacco products through increased taxes on cigarettes and other forms of tobacco

☐ Educate and inform the public and decision-makers of the health and economic benefits of tobacco price increases to prevent young people from becoming addicted and to help tobacco users who want to quit.



☐ Work with partners to educate about the specific benefits of an increase in tobacco excise tax and a comparable increase for other tobacco products.

Sustain tobacco prevention and control infrastructure and policies

- ☐ Educate and inform the public and decision-makers about the return on investment of comprehensive tobacco control programs in coordination with state and national programs.
- ☐ Incrementally increase North
 Carolina's investment in tobacco
 prevention and control in order
 to meet the 2014 CDC Best Practices
 annual investment recommendation
 by 2020.
- ☐ Educate about the benefits
 of recurring state appropriations
 for evidence-based youth tobacco
 prevention and cessation programs
 to develop and sustain strong
 tobacco use preventive
 interventions at the community
 and state level in North Carolina.

(For more information see North Carolina Tobacco Prevention and Control Branch Web site at http://www.tobaccopreventionandcontrol.ncdhhs.gov.)

Cancer Risk Associated with Environmental Exposures

According to NCI, researchers have estimated that as many as 67 percent of cancer cases are linked to some type of environmental factor such as exposures to radiation, infectious agents and substances in the air, water and soil.⁴ Some workers may be exposed to cancer-causing chemicals and other substances in their workplaces.

Certain types of exposures are linked to specific cancers; for instance, radon exposure is linked to lung cancer.

Radon is a radioactive gas that cannot be seen, smelled or tasted. It is considered the primary cause of lung cancer for non-smokers. When released naturally from soil and rocks, it can accumulate and reach harmful levels when trapped in enclosed spaces such as homes, schools or other buildings. If detected, building modifications can be made to prevent the accumulation of high levels of radon. The N.C. Department of Health and Human Services Radon Program (ncradon.org) offers monitoring and mitigation guidance.

Arsenic is a naturally-occurring element found in natural rock formations. It is

tasteless and odorless when it leaches into groundwater.
Long-term exposures to high levels of arsenic have been linked with non-melanoma skin cancers, lung cancer and other types of cancer.

Pesticides are chemicals used to reduce or eliminate unwanted pests or weeds. Exposure to pesticides may occur through inhalation, skin contact and ingestion. Exposure to pesticides has been linked with prostate, breast, bladder, colon and other types of cancer.

Low-level medical radiation is

commonly used for x-rays to diagnose broken bones and dental cavities. The risk of cancer from such radiation is considered very small since they are used infrequently and at very low doses.

High-level medical radiation is used to diagnose and treat certain types of cancer; it can increase cancer risk later in life.



Protection from Environmental Exposures

Minimize environmental exposures to radiation, chemicals and other toxic substances at home, schools, offices and the worksite.

Key Strategies

Check homes, buildings, and schools for high levels of radon

Test and monitor for elevated levels of radon. A radon reduction system may be installed to remove the radon trapped under the building and vent it to the atmosphere at a safe distance from the building.

Test well water for arsenic levels exceeding state and federal limits

Test according to North Carolina Well Water and Health schedule. If levels are elevated, seek assistance to treat water or use alternative source of safe drinking water.

Minimize or avoid use of pesticides and other chemicals

☐ Research and use alternative methods of pest control.

- □ Wear protective clothing, gloves and eye protection when working with pesticides or other chemicals.
 Work outside or in a well-ventilated area
- ☐ Wash hands and clothes thoroughly after working with pesticides or other chemicals. Remove shoes outside the home
- ☐ Wash fruits and vegetables thoroughly before eating. Select organic when possible.

Reduce exposure to diagnostic X-rays

Speak with your doctor about alternative diagnostic methods.

Cancer Risk Associated with Ultraviolet Radiation Exposure

UV radiation comes from the sun, sunlamps and tanning beds. It causes early aging of the skin and skin damage that can lead to skin cancer.

Protection from UV Exposure

Avoid exposure to ultraviolet radiation from the sun and other sources such as tanning beds.

Key Strategies

Protect the skin with sunscreen

Use a generous amount of sunscreen with a sun protection factor (SPF) of at least 30.

Avoid long periods of exposure to the sun

Especially avoid the sun between 10 a.m. and 4 p.m. when it is the strongest.

Wear protective clothing and sunglasses with UV protection

Protective clothing includes wide brimmed hats and tightly woven long sleeve shirts or clothing with sun protection embedded in it.8

Educate about the importance of a state law to protect minors from UV exposure at indoor tanning beds

Several measures have shown to decrease the use of tanning salons by adolescents:

- ☐ imposing an age limit or requiring parental permission,
- mandating salons to post the warning signs of tanning bed use and
- ☐ limiting advertisement.



Cancer Risk Associated with Viral Exposure

Human papillomaviruses (HPVs) infection is the main cause of cervical cancer. Tobacco use, long use of birth control pills and having given birth to three or more children are also risk factors for cervical cancer. HPV infection also may be a risk factor for other types of cancer such as oral cancers.

Protection from Viral Exposures

Since HPV is a major contributor to cervical cancer, there is a focus on the prevention and treatment of HPV. The HPV vaccine is proven effective in the prevention of many forms of HPV and can prevent cervical cancer as well as anal cancer, mouth and throat cancers, cancer of the penis in men and esophageal cancers in gay men.

Regular Pap tests can prevent cervical cancer by detecting cancer at an early stage, so successful treatment can begin early.

Key Strategies

Protect children with HPV vaccines

HPV vaccines are recommended for boys and girls starting around 11 to 12 years old until age 26, if appropriate.

Schedule regular Pap test screenings according to recommended guidelines to detect cancer early

(See Appendix B – Cancer Information Resources for cancer screening information)

Cancer Risk Associated with Alcohol Use

Drinking too much alcohol can increase the chance of developing cancers of the mouth, throat, esophagus, larynx, liver, breast, colon and rectum. Cancer risk increases with the amount of alcohol a person drinks.

Smoking alone is a known risk factor for some cancers. Smoking and drinking together intensifies the cancer-causing properties of each substance and poses an even greater risk. The risk of throat and mouth cancers is especially high because alcohol and tobacco both come in direct contact with those areas.

Protection from Alcohol Abuse

According to the American Institute of Cancer Research, studies show an association between alcohol drinking and several types of cancer. Reduce the risk by reducing or eliminating alcohol use. People who drink alcohol should limit their alcohol intake to two drinks per day for men and one drink per day for women ²⁰

A **standard alcoholic drink** in the United States contains 14.0 grams (0.6 ounces) of pure alcohol.

Generally, this amount of pure alcohol is found in

- 12 ounces of beer (3 7 percent alcohol)
- 8 ounces of malt liquor beer (3 7 percent alcohol)
- 5 ounces of wine (9 15 percent alcohol)
- 1.5 ounces or a "shot" of 80-proof liquor (usually 35 40 percent alcohol), but can be higher.



Cancer Prevention and Control Action Plan

In order to decrease the cancer risk and increase cancer protective factors, the Cancer Plan has five overarching goals. They are:

- ☐ **Prevent** new cancers.
- ☐ **Detect** cancer at its earliest stages.
- ☐ **Treat** all cancer patients with the most appropriate and effective therapy.
- ☐ **Enhance** the quality of life for every person affected by cancer.
- ☐ **Reduce** cancer-related disparities in North Carolina.

The Cancer Plan focuses on four areas: prevention, early detection, care and treatment and survivorship including palliative care.













Cancer Prevention Focus

Change behaviors, policies, environments or other systems to reduce North Carolinians' cancer risk.

Most cancers can be prevented by taking steps to reduce risk factors such as:

- avoiding tobacco use and secondhand smoke.
- limiting exposure to environmental toxins.
- limiting alcohol use,
- limiting exposure to ultraviolet rays from the sun and tanning beds.
- eating a variety of fruits and vegetables,
- maintaining a healthy weight,
- being physically active and
- having recommended check-ups.

(See Appendix B – Scientific Information Resources)

Cancer Prevention Strategies



Education and promotion of healthy behaviors

- ☐ Provide education on evidence-based practices, policies, systems and environmental change approaches that focus on: health disparities, tobacco use prevention and control, cancer screening, physical activity and healthy eating.^{21,25}
- Develop and use strategic, effective and tailored messaging and media campaigns in combination with other strategies to support healthy behaviors and reduce risk factors.
- ☐ Continue the N.C. Department of Public Instruction Standard Course of Study for K-12 students that promotes healthy behaviors.
- ☐ Promote radon testing/mitigation in homes, schools, workplaces and other community settings.
- Promote HPV vaccination for girls and boys starting at age 11 or 12 years until age 26, if appropriate.
- ☐ Promote cancer-screening tests that may prevent future breast, colorectal, cervical and skin cancers.

Promotion of public policy

- ☐ Support the development and enforcement of state and local policies to prevent and minimize tobacco use, eliminate secondhand smoke and promote quitting.
- ☐ Support the development of state and local policies to encourage colorectal cancer screening for preventive purposes in people between the ages of 50 and 75.
- ☐ Support education and policy approaches in worksites and communities that can reduce occupational and environmental exposures to carcinogens.
 - Promote education and policy approaches that limit unprotected exposure to ultraviolet light.
 - Promote radon testing, radon resistant construction and mitigation of radon in schools, daycare centers, workplaces and homes.
- ☐ Support health education and health promotion policies, processes and interventions that increase the awareness of cancer screenings.



Early Cancer Detection Focus

Promote the adoption of recommended cancer screening and early detection methods and referral procedures.

Screening means checking the body for cancer before a person has symptoms. Appropriate screening and early detection methods can have a significant impact on the incidence and mortality from certain cancers.

Recommended screening varies depending on the type of cancer. Regular screening tests may find breast, cervical, colorectal and skin cancers early when treatment might be most successful.

Research on effective cancer screening is an ongoing process with new methods being tested and released while approved older methods are reevaluated. Check sources for up-to-date information on recommended cancer screening.



"Never give up and early detection saves lives."

- Patricia, cervical cancer survivor since 1992

(See Appendix B – Scientific Information Resources for information on cancer screenings)

Early Cancer Detection Strategies

Education and promotion of healthy behaviors

- ☐ Encourage healthcare providers to recommend and deliver cancer screenings based on the latest screening recommendations. (See Appendix B Scientific Information Resources for information on cancer screenings)
- ☐ Partner with public and private healthcare providers and community leaders to:
 - increase cancer awareness,
 - improve opportunities for cancer screening with emphasis on people with high risk of developing cancer and
 - improve opportunities for cancer screening with emphasis on people with limited access to screenings.
- ☐ Promote research for early detection that will lead to improved outcomes, cancer care and quality of life. (See Appendix B Scientific Information Resources for information on clinical trials and research)



Cancer Care Continuum

The cancer care continuum begins with cancer screening or diagnosis, goes through treatment, continues throughout survivorship and includes end-of-life care.

Survivorship covers the physical, psychosocial and economic issues of disease, beyond the diagnosis and treatment phases. It may include issues related to:

- accessibility of healthcare and follow-up treatment,
- continued effects of treatment.
- reoccurring and/or additional cancers and
- quality of life.

Palliative care involves taking care of symptoms and providing relief from pain and stress of an illness.

Patient navigation involves helping patients, families and caregivers work through issues that arise during the cancer journey. All cancer patients, especially low-income patients, can have problems getting cancer care. Some of these problems might be:

- transportation which makes it difficult or impossible to get to treatment or other care,
- lack of health insurance.
- fear of the unknown and/or
- distrust of the medical system.

Patient navigators often work with a patient starting with diagnosis and continuing through all phases of the cancer experience. These navigators offer help to patients, families and caregivers by working with the healthcare system to ensure they receive needed care.

Quality Care

According to the National Institute of Medicine (IOM), patients should receive cancer care that:

- is given by qualified medical providers,
- is decided by both the patient and the medical team (called shared decision making),
- considers age, sex, race, ethnic background, customs, social background and religion,
- is given in a safe and helpful way and



"...we can live with hope because we are not alone in this journey."

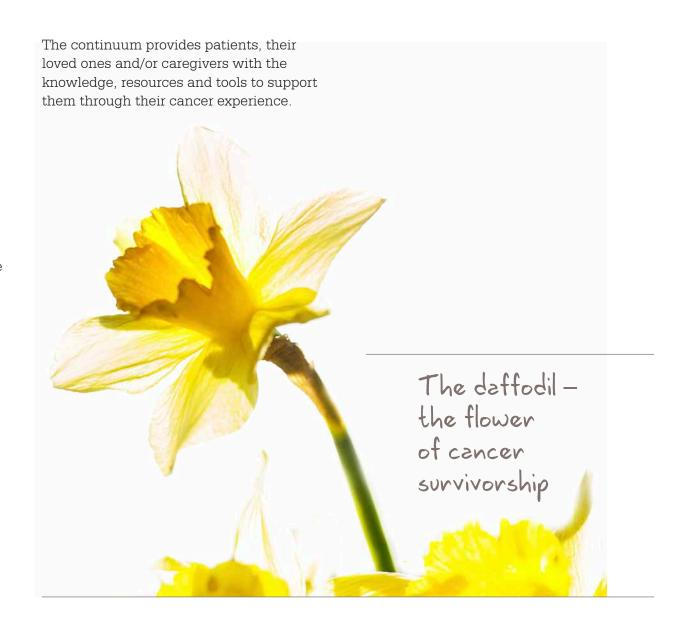
 Lidia and Ana Maria, breast cancer survivors since 2006 and 2010



 is done in a way that saves money and time.

There are other issues involved in providing cancer care. They are the need for:

- a well-trained and reliable work force in which evidence-based practice guidelines are used,
- continuous monitoring of the quality of care across the state to be sure everyone is working together and following guidelines,
- patient navigation to help patients, families and caregivers work with the healthcare system to receive needed care and
- health information technology (HIT) and electronic health records (EHRs) to keep track of referrals made, evidencebased care given and guidelines followed.



Cancer Care Focus

Improve access to care, enhance care coordination and assure quality treatment.

Cancer care includes:

- taking care of symptoms and relief from pain beginning at diagnosis,
- focusing on the whole person,
- watching to see if the cancer returns (recurrence) or if an additional new cancer develops and
- supporting the patient, the patient's family, other loved ones and caregivers throughout survivorship.

Care and treatment should be based on the age of the patient. The very young and very old need care and treatment by healthcare professionals who specialize in cancer care for their population groups. Adolescent and young adult (AYA) cancer patients are another group who require special attention.

Cancer Care Strategies

Access to Care and Care Coordination

- ☐ Work with professional associations and other groups to:
 - promote a statewide patient navigation model with increased training and networking of patient navigators,
 - increase the number of patient navigators available to help patients overcome both structural and psychosocial barriers to care across the cancer continuum,
 - promote increased access to clinical trials for cancer care that will lead to improved outcomes and quality of life, especially for medically underserved populations and
 - promote adherence to national guidelines for cancer diagnosis and treatment.

Quality Treatment

- ☐ Offer educational opportunities and support to non-Commission on Cancer (CoC) accredited cancer centers, general physicians, other healthcare workers and local agencies so they can:
 - follow national guidelines for cancer diagnosis and treatment,
 - offer evidence-based, value-based and patient-centered care and communications,
 - engage the patient in the care and treatment plan, including informed decision making,
 - use electronic health records,
 - provide age-sensitive and age-appropriate cancer treatment for pediatric, adolescent, young adult (AYA) and geriatric cancer patients,
 - utilize a team approach to patient care that uses appropriate specialist and non-specialist professionals,
 - achieve and adhere to CoC quality guidelines for accreditation and
 - provide educational opportunities for healthcare professionals that enhance or increase their knowledge and skills in:
 - o comprehensive, team-based cancer care,
 - o palliative care and
 - o end-of-life services.





Cancer Survivorship Focus

Promote cancer supportive care and survivorship services and the use of cancer palliative care as well as end-of-life comfort care.

A person becomes a cancer survivor at the time of cancer diagnosis and remains one throughout his or her life. More people today are cancer survivors for longer periods because of better ways to find cancer early and improved treatment.

Cancer survivors can have many problems that begin during and after treatment. Problems include physical, emotional, psychosocial, spiritual and/or financial concerns. Survivorship care supports the patient, the patient's family members, other loved ones, friends and other caregivers.


A healthcare professional can work with patients to write individualized survivorship care plans. The care plan can include problems one might anticipate after treatment and where to get help for those problems. The plan can help with emotional wellness, physical health and other support services.

Palliative Care

Palliative care offers patients relief from the symptoms, pain and stress of an illness. It should offer the best possible feeling of well-being for patients and their families from the time of diagnosis throughout survivorship. Pain makes life difficult, causing problems with normal daily activities. All patients and their families should be educated about the importance of communicating the patient's pain and the need to control it.

Every treatment plan should include palliative care and focus on the patient's needs both during and after treatment. The plan should include the patient and family and/or caregiver in deciding needs and ways to address them. Palliative care uses medicines, non-drug treatments, emotional support and spiritual care.

Persons with cancer who no longer have choices for treatment that may cure or slow the progress of the cancer may be referred to hospice care. Hospice care includes palliative and comfort care to allow for death with dignity.



"A positive mental attitude is good medicine."

 John, a prostate cancer survivor since 2007



Professional Outreach and Education

- ☐ Increase outreach and education to general physicians, other healthcare workers and local agencies to:
 - promote surveillance for incidence of recurrence, second primary cancers and long-term/late effects of treatment;
 - monitor maintenance therapy;
 - encourage management of psychosocial complications of diagnosis and treatment;
 - assist patients with transition/ return to a healthy lifestyle;
 - promote prevention strategies to minimize recurrence and second primary cancers;
 - encourage access to certified genetic counseling;
 - encourage the use of oncology rehabilitation services;
 - use a standardized comprehensive care guide/checklist that includes:
 - o a tool for assessing their care and
 - o information on supportive services, including survivorship, legal and financial counseling;
 - encourage the adoption of policies to increase access to pain management, improve symptom management, use proven complementary and integrative services and enhance end-of-life services;
 - promote strong policies about adequate pain management and
 - offer continuing medical education on pain management.

Public Education

- ☐ Participate in cancer health and wellness campaigns designed to increase public knowledge about:
 - cancer recurrence,
 - second primary cancer prevention,
 - continuum of cancer care,
 - treatment choices,
 - palliative care and
 - end-of-life services.



Everyone Has a Part in the Fight Against Cancer

Regardless of a person's role in the fight against cancer – as a cancer survivor, family member or friend, community leader, policy maker, business leader or employer, school staff or student, public health or healthcare professional – his or her skills and knowledge are vital in the fight against cancer. Everyone can play a role by working with decision makers and community members to: 1) support lifestyle behavior change to reduce cancer risks; 2) expand opportunities for screening, diagnostic tests, cancer treatment and patient support services and 3) support policy and environment changes to encourage and support healthy lifestyle choices.

	Prevention	Early Detection	Survivorship/Care	Policy/Systems Change
Individuals	□ Stop smoking or never start. □ Avoid secondhand smoke. □ Eat more vegetables and fruits. □ Maintain a healthy weight. □ Be physically active. □ Protect the skin and eyes from the sun/UV radiation • wear protective clothing, hats and sunglasses, • use sunscreen and • avoid tanning beds. □ Get necessary vaccines and ensure youth get the HPV vaccination. □ Reduce stress. □ Educate family, friends and coworkers about things they can do to lower their chances of getting cancer. □ Test the home for radon and take action to eliminate high levels.	screenings. Discuss your family cancer history with other family members. Encourage family, friends and coworkers to get regular screenings.	survivors and caregivers in your community.	 □ Educate legislators/policy makers on the need for monetary and other support for cancer services for North Carolinians. □ Educate local government and agencies about the need for healthy lifestyle programs and expanded clean air initiatives in communities, schools and places of employment and worship. □ Make the healthy choice the easy choice by eliminating cancer risk factors in social and physical environments.



Everyone Has a Part in the Fight Against Cancer

		Prevention	Early Detection	Survivorship/Care	P	olicy/Systems Change
Individuals (continued)		Educate family/friends/ coworkers about ways to improve youth health by: • supporting youth tobacco use prevention and cessation programs, • advocating for improved nutritional standards in foods/ drinks served or sold in schools, • telling those under 18 to avoid tanning beds and • supporting the use of sun protection at schools, sports events and playgrounds.				
Community Organizations	_	Have a no-tobacco policy inside and outside of buildings. Start tobacco cessation programs. Encourage physical activity through walking clubs or other activities. Provide healthful food at events, meals or in vending machines. Encourage sunsafe behaviors and sun-protected physical environments. Educate others about the need for radon testing.	Encourage community members to get appropriate screenings. Provide screening events.	Provide educational workshops. Promote patient navigation and community health worker programs. Encourage participation in clinical trials. Volunteer to help cancer survivors, e.g., providing transportation to treatment, offering childcare during treatments, etc.		makers about the need for funding for cancer prevention, screening, treatment and research. Encourage local government agencies to develop healthy living programs and clean air policies.



Everyone Has a Part in the Fight Against Cancer

	Prevention	Early Detection	Survivorship/Care	P	olicy/Systems Change
Schools	Include cancer prevention messages in health and other classes. Provide healthful foods and drinks in vending machines and cafeterias. Make the campus tobaccofree, including new tobacco products like e-cigarettes. Encourage sun-safe behaviors and sun-protected physical environments. Increase physical education requirements and physical activity opportunities. Educate students about the HPV vaccine as a way to prevent cervical cancer and other HPV caused cancers.	Educate students about the importance of age appropriate cancer screenings.	Educate administrators, staff and faculty about patients' rights in the Americans with Disabilities Act. Educate teachers about the issues related to cancer treatment and survivorship. Educate school personnel on ways to ease a student's return to school after cancer treatment.		Educate policy makers about the need for healthy lifestyle programs on campus. Educate legislators/policy makers about the need for monetary and other support for cancer prevention, detection and treatment services.
Businesses	Encourage employees to adopt a healthy lifestyle including healthy meals and regular physical activity. Maintain a tobacco-free workplace inside and outside of buildings. Provide sun-protective clothing and encourage use of sunscreen for outside workers.	Provide full financial coverage for recommended cancer screenings. Allow time off to get cancer screenings. Encourage promotion of QuitlineNC to tobacco users.	Educate employees on ways to ease a coworker's return to work after cancer treatment. Educate managers that there may be a need to change the worker's schedule during treatment. Educate staff and managers about patients' rights in the Americans with Disabilities Act. Carry short-and long-term disability insurance.		Support healthy behaviors. Provide health insurance coverage to all workers. Educate legislators/policy makers to ensure strong public policy for cancer prevention, screening, treatment and research funding. Ensure all evidence-based treatment is provided by insurance with no cost to patient.



Everyone Has a Part in the Fight Against Cancer


	Prevention	Early Detection		Survivorship/Care	P	olicy/Systems Change
Businesses (continued)			_	Participate in community events that support cancer survivors. Provide information to cancer survivors and coworkers.		
Health Care Professionals	Encourage patients and staff to adopt a healthy lifestyle by: • avoiding tobacco use and secondhand smoke, • using sun protection, • avoiding tanning beds and • being physically active. Maintain a smoke-free environment inside and outside facilities. Offer cancer screening. Administer appropriate vaccines.	Recommend and/or provide appropriate cancer screenings. Allow time off work to get cancer screenings elsewhere. Provide insurance coverage for cancer screenings.		Provide appropriate medical care, information and referral for survivors. Offer survivorship educational forums for patients and caregivers. Use patient navigators and community health worker programs when appropriate. Encourage consideration of clinical trials as a treatment option. Provide tobacco treatment or referrals to cancer survivors who smoke.		Educate legislators/policy makers to ensure the availability and support for cancer prevention, screening and treatment. Work for changes within the organization to support healthy behaviors. Offer health insurance that covers cancer screenings. Ensure that Tobacco Treatment Clinical Practice Guidelines are integrated into clinical protocols.
Policy Makers	Sponsor or support legislation that promotes cancer prevention/control. Support evidence-based intervention policies and programs that lead to environmental and behavioral changes and support healthy lifestyles.	Support proven cancer prevention and control programs. Promote system and funding changes that will increase access to cancer screenings, medications and care.		Support legislation that funds cancer treatment and research including palliative care.		Consider adopting the recommendations of the N.C. Advisory Committee on Cancer Coordination and Control. Ensure that tobacco settlement and tobacco tax funds are used for tobacco and cancer control purposes.



Cancers Addressed in the North Carolina Comprehensive Cancer Control Plan

The cancer continuum (prevention, early detection, care, survivorship including palliative care) discussed in the previous section is the framework for addressing the cancer burden in North Carolina.

The six priority cancers (lung, colorectal, breast, prostate, cervical and skin) are discussed in the next section. Maps showing North Carolina cancer mortality and incidence rates are located in Appendix F.



Lung Cancer Objectives

- 1. Reduce the mortality rate due to lung cancer.
- 2. Reduce the incidence rate due to lung cancer.
- 3. Increase the number of homes mitigated for radon.

Lung cancer refers to any cancer that forms in the tissues of the bronchus or lung. Lung cancers are usually grouped into two main types, small cell and non-small cell. These differ in growth rate as well as how they are treated.

Lung cancer was the leading cause of cancer deaths in North Carolina in 2012 (29.6%).¹ It is estimated that 8,624 people will be diagnosed with lung cancer and 6,180 people will die from lung cancer in 2014.¹⁰

Risk Factors

Risk factors for lung cancer include smoking and exposure to secondhand smoke, radon and environmental hazards such as asbestos, coal dust and other substances. Nearly all lung cancer is caused by smoking. ¹⁹ Among people who have never smoked, radon is the leading cause of lung cancer. People who smoke and are exposed to radon have an increased risk of lung cancer. A person's risk

of lung cancer may be higher if his or her parents, siblings or children have had lung cancer. This could be true because they also smoke or they live or work in the same place where they are exposed to radon and other substances that can cause lung cancer.

Prevention

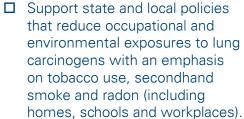
Lung cancer is preventable by not smoking and by reducing exposure to secondhand smoke, radon and other environmental hazards.

Treatment

Treatment is usually most successful when the cancer is detected early. Lung cancer treatment options include surgery, chemotherapy, radiation and targeted drug therapy.

(See Appendix F for a map showing lung cancer mortality and incidence rates by county)

Lung Cancer Strategies



☐ Support messaging campaigns about lung cancer risk factors which include radon exposure, tobacco use and exposure to secondhand smoke.

☐ Educate policy makers about the need for increased funding for programs, coalitions and action groups that address or reduce the risk factors of lung cancer.

☐ Encourage the building of radon-resistant new construction and testing and mitigation of radon in schools, daycare centers, workplaces and homes.

☐ Promote awareness of the USPSTF recommendation for low-dose computed tomography (CT Scans) to healthcare providers for adults who meet specific age and smoking history criteria.

☐ Support lung cancer research.

Measures	Base Line	2020 Target ²⁸
Lung cancer mortality rate ¹⁴	49.9/100,000	38.5/100,000
Lung cancer incidence rate ¹⁵	68.5/100,000	60.7/100,000
Estimated number of homes mitigated for radon from 10/2010 to 03/2013 ²⁷	6,886	Increase by 25%





Colorectal Cancer Objectives

- 1. Reduce the mortality rate due to colorectal cancer.
- 2. Reduce the incidence rate due to colorectal cancer.
- 3. Increase the percentage of North Carolina adults ages 50-75 who have had a colorectal cancer screening test within the past five years.

Colorectal cancer develops in the colon and/or the rectum. Colorectal cancer was the second leading cause of cancer deaths in North Carolina in 2012 (8.3%). It is estimated that 4,746 people will be diagnosed with colorectal cancer and 1,665 people will die from colorectal cancer in 2014 10

Risk Factors

Risk factors for colorectal cancer include increasing age, colorectal polyps, overweight and obesity, smoking, a family history of colorectal cancer, chronic inflammatory conditions of the colon and certain genetic conditions. Diabetes also increases the risk of developing colon cancer.

Prevention

Colorectal cancer is mostly preventable. A colonoscopy, one type

of colorectal cancer screening, can find polyps which can be removed before they become cancer. Other screening tests include the two fecal blood tests – Fecal Occult Blood Test (FOBT) and Fecal Immunochemical Test (FIT) – and sigmoidoscopy. Results from the 2012 BRFSS Survey show that 70.6 percent of North Carolina adults over age 50 report, "ever having had a sigmoidoscopy or colonoscopy screening for colorectal cancer."

While colorectal cancer risk increases with age, lifestyle choices can significantly reduce the overall risk of colorectal cancer.

According to the American Institute for Cancer Research, 50 percent of the estimated

cases of colorectal cancer in the United States are preventable by diet, activity and weight management.²²

Treatment

Treatment is usually most successful when the cancer is detected early. Colorectal cancer treatment options include surgery, chemotherapy and radiation therapy.

(See Appendix F for a map showing colorectal cancer mortality and incidence rates by county)

Colorectal Cancer Strategies

- Conduct targeted outreach using evidence- based strategies to decrease disparities in colorectal cancer mortality. These efforts should focus on population groups who experience high mortality rates from colorectal cancer.
- □ Promote the use of the guidelines and recommendations of the N.C. Advisory Committee on Cancer Coordination and Control.

(See Appendix B - Scientific Information Resources)

Measures	Base Line	2020 Target ²⁸
Colorectal cancer mortality rate ¹⁴	14.3/100,000	10.1/100,000
Colorectal cancer incidence rate ¹⁵	37.8/100,000	26.4/100,000
% adults who had sigmoidoscopy or colonoscopy colorectal screening ⁹	70.6%	81.4%

Breast Cancer Objectives

- 1. Reduce the mortality rate in women due to breast cancer.
- 2. Reduce the rate of stage III and IV breast cancer in women.
- 3. Increase the percentage of North Carolina women over the age of 50 who have had a mammogram according to recommended guidelines within the past two years.

Breast cancer is a malignant tumor that starts in the cells of the breast. While the disease occurs mostly in women, men also can get it. Breast cancer was the third leading cause of cancer deaths in North Carolina women in 2012 (7.0%). It is estimated that 9,712 females in North Carolina will be diagnosed with breast cancer and 1,412 females will die from breast cancer in 2014. Between 2007 and 2011, 95 percent of women diagnosed in the earliest stage survive at least five years compared to 34 percent diagnosed in the advanced stage.

Risk Factors

The strongest risk factor for breast cancer is being female. Other risk factors include increasing age, a family history of breast cancer, early puberty, late menopause, obesity, smoking and alcohol use.

Additionally, according to the American Institute for Cancer Research, 38 percent of the estimated cases of breast cancer in the United States are preventable by diet, physical activity and weight management.¹⁵

Prevention

Mammograms are the most effective method to detect breast cancer early before it causes symptoms or can be detected by touch. According to the 2012 BRFSS Survey, 66.6 percent of North Carolina women of all ages reported, "ever having had a mammogram." 9

Treatment

Treatment is usually most successful when the cancer is detected early. Breast cancer treatment may involve surgery, radiation therapy, chemotherapy and other therapies.

Breast Cancer Strategies



- ☐ Conduct targeted outreach using evidence-based strategies to decrease disparities in breast cancer mortality among women who experience high death rates from breast cancer.
- ☐ Partner with NCBCCCP and WISEWOMAN providers and other agencies to improve data sharing and patient tracking to assure that eligible patients get appropriate screening and treatment services for breast cancer. (See Appendix A)
- Promote the use of the guidelines and recommendations of the N.C. Advisory Committee on Cancer Coordination and Control.

(See Appendix B - Scientific Information Resources)

(See Appendix F for a map showing breast cancer mortality and incidence rates by county)

Base Line	2020 Target ²⁸
21.4/100,000	16.8/100,000
46.3/100,000	40.9/100,000
79.4%	TBD*
	21.4/100,000 46.3/100,000

* Note: Recommendations have changed recently and awaiting BRFSS data changes.



Prostate Cancer Objectives

- 1. Reduce the mortality rate in men due to prostate cancer.
- 2. Increase the percentage of North Carolina men who have ever talked with their healthcare providers about the advantages and disadvantages of a PSA test.

Prostate cancer is the presence of abnormal cells and/or a tumor in the prostate gland, a part of the male reproductive system. Prostate cancer was the fifth leading cause of cancer deaths in North Carolina in 2012 (4.6%) and is the most frequently diagnosed cancer in men.1 It is estimated that 8,399 males in North Carolina will be diagnosed with prostate cancer and 1,009 males will die from prostate cancer in 2014.¹⁰ Prostate cancer tends to grow slowly when compared to other cancers. Most men with prostate cancer will die of other causes rather than prostate cancer.

Risk Factors

Risk factors for prostate cancer include being male, increasing age, African American and American Indian ancestry with a family history of prostate cancer. The older a man is, the greater his risk for getting prostate cancer. About 80 percent of cases are in men over 65 years of age.

Prostate cancer is more common in African American men than in men of other racial backgrounds. Moreover, African American men are more often diagnosed with prostate cancer when it is in advanced stages. They are over two times more likely to die from prostate cancer than white men. In addition, any man with a father, brother or son who has had prostate cancer is two to three times more likely to develop the disease.

Prevention

Because there is no known cause of prostate cancer, it is difficult to determine how best to prevent it. Dietary practices such as eating red meats, dairy products and fatty foods and cooking meats at high temperatures appear to increase the risk of prostate cancer.

Obesity appears to increase the risk of aggressive prostate cancer. There is some evidence that occupational exposures

to certain toxic chemicals increases the risk. Exercising and eating cruciferous vegetables such as broccoli, cabbage and cauliflower and foods with Lycopene. Taking certain drugs such as aspirin, cholesterol lowering and anti-inflammatory medications may decrease the risk.²⁵

Treatment

Some forms of prostate cancer are so slow growing that they may not require treatment. For those who do need treatment, it may include surgery, active surveillance (also known as watchful waiting), chemotherapy, radiation therapy and hormone therapy.

(See Appendix F for a map showing prostate cancer mortality and incidence rates by county)

Prostate Cancer Strategies

- ☐ Conduct targeted outreach using evidence-based strategies to decrease disparities in prostate cancer mortality among male population groups who experience high death rates from prostate cancer.
- ☐ Conduct messaging campaigns to increase awareness of the importance of informed decision making regarding prostate cancer.

Measures	Base Line	2020 Target ²⁸
Prostate cancer mortality rate ¹⁴	21.0/100,000	13.0/100,000
% men who have talked to health care provider about advantages and disadvantages of PSA test.9	31.6%	Increase by 10%

Cervical Cancer Objectives

- 1. Reduce the mortality rate in women due to cervical cancer.
- 2. Reduce the incidence rate in women due to cervical cancer.
- 3. Increase HPV complete series vaccination rate for males and females ages 9 to 26.*
- 4. Increase the percentage of North Carolina women ages 21-65 who have had a Pap test within the past three years.

Cervical cancer is cancer in women that forms in tissues of the cervix, the mouth of the uterus. It is usually caused by human papillomavirus (HPV) infection. Cervical cancer was the 21st leading cause of cancer death in North Carolina in 2012 (0.6 %). It is estimated that 380 women will be diagnosed with cervical cancer and 123 women will die from cervical cancer in 2014. 10

Risk Factors

The primary risk factors for cervical cancer are being a woman and having had an HPV infection. Other risk factors are smoking, using oral contraception for five or more years, having given birth to three or more children and having sex with a partner who is infected with HPV.

Prevention

Cervical cancer is easily detected and can mostly be prevented though the use of the HPV vaccine. An important way women can prevent cervical cancer is to have regular screening tests starting at age 21. Two tests can help prevent cervical cancer. The Pap test (or Pap smear) looks for precancers, which are cell changes on the cervix that may become cervical cancer if they are not treated appropriately. The other test is the human papillomavirus (HPV) test. This test looks for the virus that can cause the cell changes.

Treatment

Treatment is usually most successful when the cancer is detected early. Treatment options for cervical cancer include surgery, chemotherapy and/or radiation therapy.

Cervical Cancer Strategies



- ☐ Conduct targeted outreach using evidence-based strategies to increase cervical cancer screening among groups of women who experience high mortality rates from cervical cancer.
- ☐ Coordinate with stakeholders to develop a messaging campaign to increase the awareness of the public of the importance of recommended HPV vaccines.
- ☐ Partner with NCBCCCP and WISEWOMAN providers and other agencies to improve data sharing and patient tracking to assure that eligible patients get appropriate screening and treatment services for cervical cancer.
- Promote the use of the guidelines and recommendations of the N.C. Advisory Committee on Cancer Coordination and Control.

Measures	Base	Line	2020 Target ²⁸						
Cervical cancer mortality rate ¹⁴	2.0/10	0,000	1.3/100,000						
Cervical cancer incidence rate ¹⁵	7.3/10	0,000	6.1/100,000						
*data only available for % of population	Females	Males	Females	Males					
ages 13-17 vaccinated with HPV ¹¹	35.5%	8.6%	57.7%	17.7%					
% Women who had pap tests age 21-659	86.	5%	TBD*						
* Recommendations have changed recently and awaiting	g BRFSS dat	a changes							



Melanoma Skin Cancer Objectives

- 1. Reduce the mortality rate due to melanoma.
- 2. Reduce the incidence rate due to melanoma

Skin cancer forms in the tissues of the skin. There are several types of skin cancer: melanoma forms in the skin cells that make pigment; basal cell cancer forms in the outer layer of the skin and squamous cell cancer forms in the flat cells that form the surface of the skin. Melanoma is the most serious form of skin cancer and causes 72.8 percent of all skin cancer deaths. Left untreated, it can spread to other organs and is difficult to control

The rate of new melanoma diagnoses in North Carolina is rising rapidly—with an average increase of more than five percent per year from 1995 to 2011.

Basal cell and squamous cell cancers are less serious types and make up 95 percent of all skin cancers.¹

Risk Factors

Risk factors vary for different types of skin cancer. For melanoma, the major risk factors include a personal or family history of melanoma and the presence of large, irregularly shaped or numerous moles, i.e., more than 50.

The primary risk factor for other forms of skin cancers is exposure to ultraviolet radiation from the sun and other sources such as tanning beds and sun lamps. Other risk factors for all types of skin cancers include sun sensitivity such as sun burning easily, a history of excessive unprotected sun exposure, the use of tanning booths, diseases or treatments that suppress the immune system and a history of skin cancer.⁷

Skin cancer is more common among people with a light (fair) skin tone. However, skin cancer is not limited to people with fair skin.

Prevention

Research shows that there is a correlation between sunburns acquired during childhood

and increased risk of some skin cancers later in adulthood. Protection from UV radiation is important all year round, not just during the summer or at the beach. It is important that prevention and education strategies be emphasized for all ages.

Treatment

Melanoma treatment options include surgery, chemotherapy, immunotherapy and/or radiation therapy. Basal cell and squamous cell cancers are highly curable when treated early. Several methods of treatment include surgical incision, cryosurgery, chemotherapy, tissue destruction by electric current and/or radiation therapy.

Melanoma Cancer Strategies

- Promote education and policies in schools and recreational and tourism settings that can improve sun safety behaviors such as, limiting unprotected exposure to ultraviolet light.
- ☐ Support policy changes that require parental approval for adolescents to use artificial sun tanning facilities and other sources of ultraviolet light.

Measures	Base Line	2020 Target ²⁸
Melanoma cancer mortality rate ¹⁴	2.7/100,000	2.2/100,000
*Melanoma cancer incidence rate ¹⁵	21.5/100,000	27.9/100,000

^{*} Note: While the target is an **increase** over the base line, it actually reflects an over ten percent **decrease** in the incidence growth rate.

Cancer Surveillance Focus

Promote the use of cancer surveillance data to support a broad range of analyses at the state, regional and local levels.

Plans for reducing the cancer burden in North Carolina depend greatly on having timely, high quality and complete cancer data. Data can help identify possible causes for cancer, determine where greater prevention efforts are needed and identify which strategies are most effective in reducing cancer mortality.

The core functions of cancer surveillance are the measurement of cancer incidence, morbidity, survival and mortality for persons with cancer. It also includes the assessment of genetic predisposition, environmental and behavioral risk factors, screening practices and the quality of care from prevention through palliation. The availability of statewide cancer data enables health researchers and policy makers to analyze demographic and geographic factors that influence cancer risk, early detection and effective treatment of cancer patients. Combined with

behavioral, attitudinal, environmental and structural data, cancer surveillance informs the development, implementation and evaluation of early detection, educational and other cancer-related programs.



Cancer Surveillance Strategies

- ☐ Collaborate with regional coalitions to determine county and region specific data needed.
- ☐ Work with the N.C. State Center for Health Statistics and others to plan and implement training opportunities for potential users of cancer data.
- □ Develop data sources for those objectives and strategies for which baseline data are not currently available.
- Partner with the N.C. State Center for Health Statistics and others to support and utilize monitoring and surveillance systems and data sources for tracking cancer outcomes, risk factors and health behaviors.
- ☐ Promote the development of North Carolina cancer specific screening registries.
- ☐ Identify and/or create opportunities for data sharing/data linkage with partners and other stakeholders in accordance with Health Insurance Portability and Accountability Act (HIPAA) standard.
- ☐ Seek opportunities to share data from systems such as the N.C. Central Cancer Registry and the Behavioral Risk Factor Surveillance (BRFSS) system with partners and other interested parties.



Cancer Plan Evaluation Focus

Create, conduct
and disseminate
evaluation studies
and survey data
to monitor and assess
change in knowledge,
attitude and behavior
of North Carolinians.

Cancer Plan Evaluation

Evaluation is a critical and central component of the implementation of the North Carolina Comprehensive Cancer Control Plan. The evaluation process:

- monitors activities,
- measures progress and
- establishes a foundation for future cancer control work.

Measuring the outcomes of specific initiatives and tracking progress in meeting targets in the Cancer Plan are essential to achieving the goals of the Advisory Committee. Without evaluation, time and resources may be misspent and

more strategies that are successful may be overlooked. Evaluation also includes assessing success in engaging partner organizations and determining their satisfaction with the activities and implementation of the Cancer Plan.

In order to monitor progress toward implementing the plan, a regular review of strategies will be conducted. This review will be reported to the Advisory Committee and its subcommittees and work groups to ensure implementation of the plan is on track. A systematic review provides an opportunity to update and revise plans as necessary.

Evaluation Plan

Process and outcome evaluation plans and surveillance systems are needed to show progress toward achievement of the goals and objectives of the Cancer Plan and to assess and monitor the cancer burden in North Carolina.

- **Process evaluation** monitors implementation of programs and activities. The focus of process evaluation is on progress toward implementing planned strategies and interventions directly linked to goals and objectives. Process evaluation will determine if the plan is implemented as intended as well as identify areas that can be modified or improved. Process evaluation will also assess the partner's level of engagement and satisfaction with the Cancer Plan development and implementation process.
- Outcome evaluation monitors the long-term progress of Cancer Plan goals and objectives. Changes in outcome measures such as cancer incidence and mortality occur slowly. These measures will be monitored and reported annually, using the data sources and targets listed in the Cancer Plan.

Cancer Plan Evaluation Strategies

☐ Assess the degree to which the	Cancer Plan	strategies a	are imple	emented.
----------------------------------	-------------	--------------	-----------	----------

- ☐ Disseminate evaluation reports and documents including survey summaries, and implementation assessments to the Advisory Committee, subcommittees and N.C. Cancer Partnership members and other stakeholders.
- ☐ Develop and/or expand partnerships that provide evaluation and program feedback.
- ☐ Maintain and modify as needed reporting mechanisms that document progress.



Evaluation Areas

The evaluation will focus on the following areas and include education and policy development data measures.

Policy development

Policy development and promotion includes state and local laws, regulations and ordinances, as well as institutional policies and practices.

Policy development evaluation involves tracking types and implementation of health-related policies (treatment/management protocols, public policies, evidence-based standards, organizational wellness and risk factor awareness/prevention), to include:

- level of impact (state, local, organizational);
- population sector(s) affected and
- partners involved.

Education

Education and awareness programs, initiatives and campaigns for both public and professional audiences are important components of the implementation of the Cancer Plan.

Education evaluation will involve two components.

- The documentation of the development and distribution of:
 - O treatment/management protocols,
 - O toolkits.
 - O media campaigns,
 - O Web site pages and
 - O fact sheets.
- An assessment of the cultural and linguistic appropriateness of the materials or workshops for the intended audiences

Systems changes

Systems changes to improve healthcare delivery and accessibility include electronic records and monitoring systems to validate adherence to recommended treatment guidelines, protocols to facilitate coordination of care across specialty areas and transitions between settings.

Evaluation will monitor:

 documentation of current screening and treatment protocols in healthcare settings,

- record reviews to validate implementation and
- documentation of established collaborations that enhance multidisciplinary approaches and communications among providers in a variety of settings.



palliative care prostate prevention tobacco use care and treatment obesity collaboration data

CALL TO ACTION lung incidence physical activity viral exposures ultraviolet radiation exposures priority cancers burden exposure to secondhand smoke Everyone has a part in the fight against cancer patient navigation environmental exposures physical inactivity colorectal alcohol use melanoma poor nutrition risk factors Survivorship tanning bed overweight against cancer patient navigation environmental exposures physical inactivity colorectal alcohol use melanoma poor nutrition sun protection radon testing partnerships survivorship tanning bed overweight

early detection evaluation cervical surveillance

good nutrition

cancer breast



Summary

Cancer is a complex disease that makes cancer prevention and control multifaceted. This 2014-2020 North Carolina
Comprehensive Cancer Control Plan provides not only a description of the current state of cancer in North Carolina but guidance for statewide coordination of cancer prevention and care efforts for a broad group of institutions, agencies, community groups and individuals across the state.

The overarching goals of the plan are to:

- prevent new cancers.
- detect cancer at its earliest stages,
- □ treat all cancer patients with the most appropriate and effective therapy.
- enhance the quality of life for every person affected by cancer and
- ☐ reduce cancer-related disparities in North Carolina.

The Cancer Plan is organized using the cancer continuum: prevention, early detection, care and treatment. It focuses on specific cancers including lung, prostate, breast, colorectal, cervical and

melanoma and non-melanoma skin cancers. The Cancer Plan with additional references and resources is available on http://public health.nc.gov/chronicdiseaseandinjury.

A companion community brochure is available on the upcoming Web site. This brochure can be copied and used for community outreach.



References

- 1. State Center for Health Statistics, North Carolina Department of Health and Human Services. North Carolina Central Cancer Registry. Statistics and Reports: Cancer. http://www.schs.state.nc.us/data/cancer.cfm
- 2. U.S. Centers for Disease Control and Prevention. *National Vital Statistics Reports*. Vol. 61, No. 6. http://www.cdc.gov/nchs/data/nvsr/nvsr61/nvsr61 06.pdf
- 3. United States Cancer Statistics: 1999 2010 Mortality, WONDER Online Database; 2/11/2013. http://wonder.cdc.gov/cancermort-v2010.HTML
- 4. National Cancer Institute. National Expenditures for Cancer Care. http://costprojections.cancer.gov/expenditures.html
- 5. North Carolina Division of Public Health, State of North Carolina Coordinated Chronic Disease, Injury and Health Promotion State Plan, October 31, 2013, 18. http://publichealth.nc.gov/chronicdiseaseandinjury
- 6. State Center for Health Statistics, North Carolina Department of Health and Human Services. N.C. Mortality Data: Special data queries based on North Carolina electronic mortality data files. http://www.schs.state.nc.us
- 7. United States Department of Health and Human Services. Surgeon General's Report, The Health Consequence of Smoking 50 Years of Progress. http://www.surgeongeneral.gov/library/reports/50-years-of-progress
- 8. American Cancer Society. Cancer Facts & Figures 2014. http://www.cancer.org
- 9. State Center for Health Statistics, North Carolina Department of Health and Human Services. *Behavioral Risk Factor Surveillance System (BRFSS)*. 2012. http://www.schs.state.nc.us/data/brfss/survey.htm
- 10. State Center for Health Statistics, North Carolina Department of Health and Human Services. NC Central Cancer Registry, *Projected New Cancer Cases and Death. for All Sites*, 2014. http://www.schs.state.nc.us/schs/CCR/proj14site.pdf
- 11. U.S. Centers for Disease Control and Prevention. *National Immunization Survey-Teen.* 2012. http://www.cdc.gov/nchs/nis/data_files_teen.htm
- 12. National Cancer Institute. Childhood Cancers. http://www.cancer.gov/cancertopics/factsheet/Sites-Types/childhood
- 13. National Cancer Institute. Adolescents and Young Adults with Cancer. http://www.cancer.gov/cancertopics/aya
- 14. State Center for Health Statistics, North Carolina Department of Health and Human Services. North Carolina Central Cancer Registry. *Mortality Rates*. 2012. http://www.schs.state.nc.us/data/cancer.cfm



- 15. State Center for Health Statistics, North Carolina Department of Health and Human Services. North Carolina Central Cancer Registry. *Incidence Rates*. 2011. http://www.schs.state.nc.us/data/cancer.cfm
- 16. Brennan Ramirez LK, Baker EA, Metzler. *Promoting Health Equity: A Resource to Help Communities Address Social Determinants of Health*. US Department of Health and Human Services. Centers for Disease Control and Prevention; 2008. http://www.cdc.gov
- 17. World Health Organization. Social Determinants of Health. http://www.who.int/social_determinants/en
- 18. United State Centers for Disease Control and Prevention. *The Community Guide. Promoting Health Equity*. http://www.thecommunityguide.org/healthequity
- 19. North Carolina Institute of Medicine, Healthy NC 2020. http://www.nciom.org
- 20. State Center for Health Statistics, North Carolina Department of Health and Human Services. *Demographic, Social and Economic Indicators*. http://www.schs.state.nc.us/schs/data/pocketguide/2011/table1.pdf
- 21. U.S. Department of Agriculture. Economic Research Service, 2012. http://www.ers.usda.gov
- 22. American Institute for Cancer Research. *Policy and Action for Cancer Prevention 2009*; Continuous Update Project reports. http://www.aicr.org/research/research science policy report.html
- 23. U.S. Department of Health and Human Services. 2008 Physical Activity Guidelines for Americans. http://www.health.gov/paguidelines/guidelines/default.aspx
- 24. U.S. Department of Health and Human Services. *Healthy Weight, Healthy People, and Healthy Communities 2013-2020*. http://www.hrsa.gov/healthyweight
- 25. American Cancer Society. CA: A Cancer Journal for Clinicians, January 2012. American Cancer Society guidelines on nutrition and physical activity for cancer prevention. http://www.cancer org
- 26. United States Department of Health and Human Services. *How Tobacco Smoke Causes Disease: The Biology and Behavioral Basis for Smoking-Attributable Disease*. 2010. http://www.cdc.gov/tobacco
- 27. North Carolina Department of Health and Human Services. Radon Program. http://www.ncradon.org/How to test %26 mitigate.html
- 28. Target data were established using the *Healthy North Carolina 2020* methodology. This target-setting method determined what the 2020 target would be if the average annual percentage change was maintained. This target was found by first calculating the percentage change between each year from 2001 to the current year available which is 2011 for incidence data and 2012 for mortality data to get an average annual percentage change. This average annual percentage change was used to calculate a 2020 value. Then the target was set by making a 10 percent improvement in the 2020 value.





Appendix A N.C. Cancer Prevention and Control Branch

North Carolina Cancer Prevention and Control Branch

The North Carolina Cancer Prevention and Control Branch strives to reduce the overall cancer burden in North Carolina by:

- planning, directing and supporting cancer control efforts through collaborations with partners in state and federal health agencies, academic institutions, and national, voluntary and private organizations;
- providing screening services and follow-up services for low-income uninsured and under-insured women;
- identifying problems, needs and opportunities related to modifiable behavioral and other risk factors and
- recommending priorities for health promotion, health education and cancer risk reduction activities for professionals and the public.

The Branch consists of several programs that work to ensure a comprehensive and collaborative approach in addressing the state's cancer burden. For information on these programs, call: 919-707-5300 or http://publichealth.nc.gov/chronicdisease andinjury

North Carolina Comprehensive Cancer Program

The North Carolina Comprehensive Cancer Program (NCCCP) staffs the North Carolina Advisory Committee on Cancer Coordination and Control, assesses the burden of cancer, determines priorities and develops and facilitates the implementation of the state cancer plan adopted by the North Carolina Advisory Committee on Cancer Coordination and Control. NCCCP facilitates opportunities in communities to promote healthy lifestyles and recommended cancer screenings, educates people about cancer symptoms, increases access to quality cancer care and enhances cancer survivors' quality of life.

North Carolina Breast and Cervical Cancer Control Program

The North Carolina Breast and Cervical Cancer Control Program (NCBCCCP) provides free or low-cost breast and cervical cancer screenings and follow-up to eligible women in North Carolina. NCBCCCP services are offered at most local health departments as well as some local health centers and hospitals across the state.

Well-Integrated Screening and Evaluation for Women Across the Nation

The Well-Integrated Screening and Evaluation for Women Across the Nation Project (WISEWOMAN) provides cardiovascular disease screening, intervention, counseling and referral services to NCBCCCP-enrolled women. WISEWOMAN services are offered in conjunction with NCBCCCP services at approximately 40 local health departments and local health centers across the state.

North Carolina Central Cancer Registry

The North Carolina Central Cancer Registry (NCCCR) is part of the N.C. State Center for Health Statistics. It collects, processes and analyzes data on all cancer cases diagnosed among North Carolina residents to inform the planning and evaluation of cancer control efforts.

For cancer data requests, call 919-733-4728 or http://www.schs.state.nc.us



Appendix B Scientific Information Resources

General Cancer Information

American Cancer Society

http://www.cancer.org

Centers for Disease Control and Prevention (CDC)

http://www.cdc.gov

Healthy North Carolina 2020

http://publichealth.nc.gov/hnc2020/ objectives.htm

Healthy People 2020

http://www.healthypeople.gov/2020

National Cancer Institute

http://www.cancer.gov

World Health Organization. Social Determinants of Health

http://www.who.int

Evidence-Based Strategies

Cancer Control P.L.A.N.E.T.

http://cancerplanet.cancer.gov

Guide to Community Preventive Services

http://www.thecommunityguide.org

N.C. Institute of Medicine (NCIOM)

http://www.nciom.org

Research-Tested Interventions Programs (RTIPS)

http://www.cancer.gov/rtips/index/ nutrition guidelines

Healthy Lifestyle

Eat Smart Move More NC

http://www.EatSmartMoveMoreNC.com

NC Tobacco Prevention and Control Branch

http://www.tobaccopreventionandcontrol.ncdhhs.gov

NC Tobacco Free Schools Initiative

http://www.NCTobaccoFreeSchools.org

QuitLineNC.com

http://www.quitlineNC.com

U.S. Department of Health and Human Services. Healthy Weight, Healthy People, and Healthy Communities 2013- 2020.

http://www.hrsa.gov/healthyweight

U.S. Department of Health and Human Services. Surgeon General's Report, The Health Consequence of Smoking – 50 years of Progress

http://www.surgeongeneral.gov/library/reports/50-years-of-progress/index.html

U.S. Department of Health and Human Services. 2008 Physical Activity Guidelines for Americans

http://www.health.gov/paguidelines/guidelines/default.aspx

US Preventive Services Task Force (USPSTF)

http://www.uspreventiveservicestask force.org

Screening Guidelines

Advisory Committee on Cancer Coordination and Control

American Cancer Society

http://www.cancer.org

Centers for Disease Control and Prevention (CDC)

http://www.cdc.gov

US Preventive Services Task Force (USPSTF)

http://www.uspreventiveservicestask force.org



Cancer and Surveillance

State Center for Health Statistics, Cancer

http://www.schs.state.nc.us/data/cancer.cfm

CDC Wonder, United States Cancer Statistics Data

http://wonder.cdc.gov/cancer.html

Cancer Prevalence and Cost of Care Projections, NIH

http://costprojections.cancer.gov

Dartmouth Atlas of Health Care

http://www.dartmouthatlas.org/tools/downloads.aspx?tab=40

North American Association of Central Cancer Registries

http://www.naaccr.org

SEER (Surveillance, Epidemiology, and End Results Program)

http://seer.cancer.gov

National Program of Cancer Registries (NPCR)

http://apps.nccd.cdc.gov/uscs

North Carolina Community Health Information Portal (NC-HIP)

https://nchip.n3cn.org

HealthStats for North Carolina

http://healthstats.publichealth.nc.gov

County Health Rankings and Roadmaps

http://www.countyhealthrankings.org

Clinical Trials in North Carolina

Clinical Trials. Gov Research Information

www.clincialtrials.gov

CenterWatch – Clinical Trials Listing Service

http://www.centerwatch.com

Coalition of Cancer Cooperative Groups

www.cancertrialshelp.org

Project CONNECT: The Bridge to Healthy Communities Through Research

www.connect.unc.edu

metaRegister of Controlled Trials (free registration required)

http://www.controlled-trials.com/mrct

Duke Health.org

http://www.dukehealth.org/clinicaltrials

The Carolina Center for Clinical Trials

http://www.med.unc.edu/ccct

Wake Forest Comprehensive Cancer Center Clinical Trials

http://www1.wfubmc.edu/cancer/Clinical+Trials



Appendix C

Commission on Cancer Accredited Programs Information and Maps

As of September 30, 2013, North Carolina had 39 Commission on Cancer-accredited cancer programs. The Commission on Cancer (CoC) was established by the American College of Surgeons in 1922. The CoC-Accreditation Program encourages hospitals, treatment centers and other facilities to improve their quality of patient care through various cancer-related programs. These programs focus on prevention, early diagnosis, pretreatment evaluation, staging, optimal treatment, rehabilitation, surveillance for recurrent disease. support services and end-of-life care.

CoC-accreditation by a cancer program ensures its patients will have access to the full scope of services. For the patient and community, the quality standards established by the CoC for cancer programs ensure:

- quality care close to home;
- comprehensive care that includes a complete range of state-of-the-art services and equipment,
- a multidisciplinary team approach to coordinate the best available treatment options,
- access to cancer-related information and education,
- information about ongoing cancer clinical trials and new treatment options,
- a cancer registry that offers lifelong patient follow-up, and
- ongoing monitoring and improvements in cancer care.

Each CoC-accredited facility is assigned to a cancer program category based on the type of facility or organization, services provided and case load. Accredited programs may have different requirements for specific standards based on their cancer program category.

North Carolina has

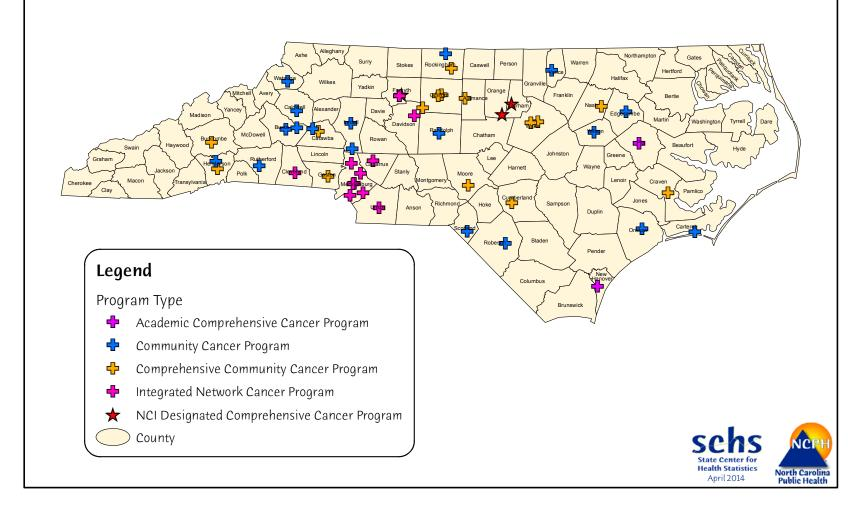
- 3 NCI-designated comprehensive cancer program centers,
- 15 community cancer program centers,
- 13 comprehensive community cancer program centers.
- 6 integrated network cancer program centers, and
- 2 academic comprehensive cancer program centers.

A collaborative of the American Cancer Society (ACS) and the CoC-accredited cancer centers will be sharing the state cancer plan with each local cancer program committee. This will support goals identified in the state plan, leverage limited resources and leverage the synergies between the ACS, CoC and the Comprehensive Cancer Program to work on cancer control activities that support each community.

The following cancer program information can be found at: https://www.facs.org/search/cancer-programs?state=NC.

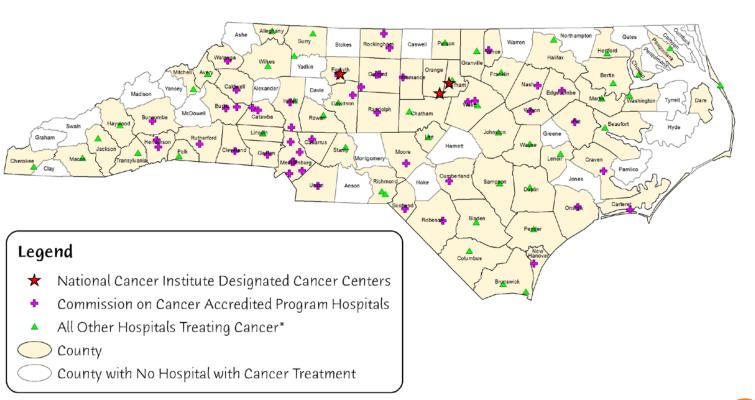


North Carolina American College of Surgeons Commission on Cancer Accredited Cancer Program Hospitals





North Carolina Hospitals Treating Cancer



*Hospitals Reporting to the North Carolina Central Cancer Registry







NCI Designated Comprehensive Cancer Program

NCI Designated Comprehensive Cancer Programs are designated by the National Cancer Institute and offer a full range of diagnostic and treatment services provided. Staff physicians are available. The programs participate in basic and clinical research. No minimum caseload is required for this category

Duke University Hospital

Duke Cancer Institute 2301 Erwin Road Durham, NC 27710-0001 Phone: 888-275-3853 http://www.dukecancerinstitute.org

University of North Carolina Hospitals

Lineberger Comprehensive Cancer Center 101 Manning Drive Chapel Hill, NC 27514-4220 Phone: 919-966-4131 www.unchealthcare.org

Wake Forest University Baptist Medical Center

Outpatient Comprehensive Cancer Center Medical Center Boulevard Winston-Salem, NC 27157-1001 Phone: 336-716-2011 www.wakehealth.edu

Academic Comprehensive Cancer Programs

Academic Comprehensive Cancer Programs provide postgraduate medical education in at least four program areas, including internal medicine and general surgery. Programs serve more than 500 newly diagnosed cancer cases each year and offer a full range of diagnostic and treatment services either on-site or by referral.

New Hanover Regional Medical Center

Zimmer Cancer Center 2131 South 17th Street Wilmington, NC 28402-9000 Phone: 910-343-7000 www.nhrmc.org

Additional Campuses:

- Cape Fear Memorial Hospital, Wilmington
- New Hanover Regional Medical Center, Wilmington

Vidant Medical Center

Vidant Medical Center Cancer Care 2100 Stantonsburg Road PO Box 6028 Greenville, NC 27834 Phone: 252-847-7867

http://vidanthealth.com

Integrated Network Cancer Program

Integrated Network Cancer
Programs are a part of a joint
venture with multiple facilities
providing integrated cancer care
and comprehensive services.
At least one facility in the category
is a hospital, and all facilities
that are part of the Network are
CoC-accredited cancer programs.
They participate in cancer-related
clinical research either by enrolling
patients in cancer-related clinical
trials or by referring patients.
They have no minimum caseload
requirements.

Carolinas Healthcare System

Blumenthal Cancer Center 1000 Blythe Boulevard Charlotte, NC 28203 Phone: 704-355-2000 www.carolinashealthcare.org



Additional Campuses:

Carolinas Medical Center

- Union, Monroe
- Main Campus, Charlotte
- Mercy, Charlotte
- NorthEast, Concord
- Pineville, Charlotte
- University, Charlotte

Cleveland Regional Medical Center

Blumenthal Cancer Center 201 East Grover Street Shelby, NC 28150 Phone: 980-487-3000 www.clevelandregional.org

Forsyth Regional Cancer Center

Derrick L Davis Forsyth Regional Cancer Center 3333 Silas Creek Parkway Winston-Salem, NC 27103 Phone: 336-718-7000 www.forsythmedicalcenter.org

Additional Campuses:

- Forsyth Medical Center, Winston-Salem
- Medical Park Hospital, Winston-Salem
- Thomasville Medical Center, Thomasville

Presbyterian Cancer Center

Presbyterian Cancer Center 200 Hawthorne Lane Charlotte, NC 28204 Phone: 704-384-4750 www.presbyterian.org

Additional Campuses:

- Presbyterian Hospital, Charlotte
- Presbyterian Hospital, Huntersville
- Presbyterian Hospital, Matthews

Comprehensive Community Cancer Program

Comprehensive Community Cancer Programs offer a full range of diagnostic and treatment services provided either on-site or by referral. Programs serve more than 500 newly diagnosed cancer cases each year. They participate in cancer-related clinical research either by enrolling patients in cancer-related clinical trials or by referring patients.

Alamance Regional Medical Center

Alamance Regional Cancer Center 1240 Huffman Mill Road Burlington, NC 27215 Phone: 336-538-7000 www.armc.com

Cape Fear Valley Health System

Cape Fear Valley Cancer Center 1638 Owen Drive Fayetteville, NC 28304-3424 Phone: 910-615-4000 www.capefearvalley.com

CarolinaEast Medical Center

CarolinaEast Cancer Care 2000 Neuse Boulevard New Bern, NC 28560-3499 Phone: 252-633-8111

www.carolinaeasthealth.com

Catawba Valley Medical Center

Comprehensive Cancer Center 810 Fairgrove Church Road Southeast Hickory, NC 28602-9643 Phone: 828-326-3000 www.catawbavalleymc.org

Cone Health

Cone Health Cancer Center 1200 N Elm Street Greensboro, NC 27401 Phone: 336-832-7000 www.conehealth.com



Additional Campuses:

- Annie Penn Memorial Hospital, Reidsville
- Moses Cone Health System, Greensboro
- Wesley Long Community Hospital, Greensboro
- Women's Hospital of Greensboro

Duke Raleigh Hospital

Duke Raleigh Cancer Center 3400 Wake Forest Road Raleigh, NC 27609 Phone: 919-862-5400 http://www.dukeraleighhospital.org

FirstHealth Moore Regional Hospital

155 Memorial Drive PO Box 3000 Pinehurst, NC 28374-8710 Phone: 910-715-1000 www.firsthealth.org

Gaston Memorial Hospital

CaroMont Cancer Center 2525 Court Drive Gastonia, NC 28054-2140 Phone: 704-834-2000 www.caromonthealth.org

High Point Regional Health

The Charles and Pauline Hayworth Cancer Center of High Point Regional 601 North Elm Street High Point, NC 27262-4331 Phone: 336-878-6000 www.highpointregional.com

Margaret R. Pardee Memorial Hospital

Comprehensive Cancer Center at Pardee 800 North Justice Street Hendersonville, NC 28791-3410 Phone: 828-696-1000 www.pardeehospital.org

Mission Hospitals

Mission Cancer Center 21 Hospital Drive Asheville, NC 28801 Phone: 828-213-3530 www.missionhospitals.org

Nash Health Care Systems

Nash Cancer Treatment Center 2460 Curtis Ellis Drive Rocky Mount, NC 27804-2237 Phone: 252-962-8000 www.nhcs.org

Rex Healthcare

Rex Cancer Center 4420 Lake Boone Trail Raleigh, NC 27607-6599 Phone: 919-784-3441 www.rexhealth.com

Community Cancer Programs

Community Cancer Programs offer a full range of diagnostic and treatment services provided, but referral for a portion of diagnosis or treatment may occur. Programs serve more than 100 but fewer than 500 newly diagnosed cancer cases each year. They participate in cancer-related clinical research either by enrolling patients in cancer-related clinical trials or by referring patients.

Blue Ridge HealthCare System

2201 South Sterling Street Morganton, NC 28655 Phone: 828-580-5000 www.blueridgehealth.org

Additional Campuses:

- Grace Hospital, Morganton
- Valdese Hospital, Valdese



Caldwell Memorial Hospital

McCreary Cancer Center 321 Mulberry Street Southwest Lenoir, NC 28645-5720 Phone: 828-757-5100 www.caldwellmemorial.org

Carteret General Hospital

3500 Arendell Street Morehead City, NC 28557-2901 Phone: 252-808-6000 www.ccgh.org

DLP Maria Parham Medical Center

566 Ruin Creek Road Henderson, NC 27536-2957 Phone: 252-438-4143 www.mphosp.org

Frye Regional Medical Center

420 North Center Street Hickory, NC 28601 Phone: 828-315-5000 www.fryemedctr.com

Iredell Memorial Hospital

557 Brookdale Drive Statesville, NC 28677-4107 Phone: 704-873-5661 www.iredellmemorial.org

Lake Norman Regional Medical Center

171 Fairview Road Mooresville, NC 28117-9500 Phone: 704-660-4000 www.LNRMC.com

Morehead Memorial Hospital

Smith McMichael Cancer Center 117 East Kings Highway Eden, NC 27288-5299 Phone: 336-623-9711 www.morehead.org

Onslow Memorial Hospital

317 Western Boulevard Jacksonville, NC 28540-6379 Phone: 910-577-2345 www.onslow.org

Park Ridge Health

100 Hospital Drive Hendersonville, NC 28792 Phone: 828-684-8501 www.parkridgehealth.org

Randolph Hospital

Randolph Cancer Center 364 White Oak Street Asheboro, NC 27203-5400 Phone: 336-625-5151 www.randolphhospital.org

Rutherford Regional Medical Center

288 South Ridgecrest Avenue Rutherfordton, NC 28139-3097 Phone: 828-286-5000 www.rutherfordregional.com

Scotland Health Care System

Scotland Cancer Treatment Center 500 Lauchwood Drive Laurinburg, NC 28352-5599 Phone: 910-291-7100 www.scotlandhealth.org

Southeastern Regional Medical Center

Gibson Cancer Center 300 West 27th Street Lumberton, NC 28358-3017 Phone: 910-671-5000

www.srmc.org



Vidant Edgecombe Hospital

Vidant Oncology-Tarboro 123 Hospital Drive Tarboro, NC 27886-2011

Phone: 252-641-7714

www.vidanthealth.com/edgecombe

Watauga Medical Center

Seby B. Jones Cancer Center 336 Deerfield Road Boone, NC 28607-2600 Phone: 828-262-4332 www.apprhs.org

Wilson Medical Center

Wilson Regional Cancer Center 1705 Tarboro Street Southwest Wilson, NC 27893 Phone: 252-399-8040 www.wilmed.org



Appendix D **Body Mass Index Chart**

Body mass index (BMI) is a measure of body fat, based on height and weight that applies to adult men and women. BMI is an estimate of body fat and a good gauge of your risk for diseases that can occur with more body fat. The higher the BMI, the higher the risk for certain diseases such as heart disease, high blood pressure, type 2 diabetes, gallstones, breathing problems, and certain cancers. Although BMI can be used for most men and women, it does have some limits:

- It may overestimate body fat in athletes and others who have a muscular build
- It may underestimate body fat in older persons and others who have lost muscle.

BMI Categories:

- Underweight = <18.5
- Normal weight = 18.5 24.9
- Overweight = 25-29.9
- Obesity = BMI of 30 or greater

LOW	FAT	No.					NTIG		Lowif			T.	の他	V.	Bod	y M	ass	Ind	lex ⁻	Tab	le		< h) off	ER)	SKN MILI	1			No. of the last of		P		LENT	S S S S S S S S S S S S S S S S S S S	
			No	rmal				Ov	erwe	eight			,	Obes	se										Extr	eme	Obe	sity								
ВМІ	19	20	21	22	23	24	25	26	27	28	29	30	31	32	33	34	35	36	37	38	39	40	41	42	43	44	45	46	47	48	49	50	51	52	53	54
Height (inches))															Body	/ Wei	ght (p	ounc	is)																
58	91	96	100	105	110	115	119	124	129	134	138	143	148	153	158	162	167	172	177	181	186	191	196	201	205	210	215	220	224	229	234	239	244	248	253	258
59	94	99	104	109	114	119	124	128	133	138	143	148	153	158	163	168	173	178	183	188	193	198	203	208	212	217	222	227	232	237	242	247	252	257	262	267
60	97	102	107	112	118	123	128	133	138	143	148	153	158	163	168	174	179	184	189	194	199	204	209	215	220	225	230	235	240	245	250	255	261	266	271	276
61										148																										
62										153																										
63										158																										
64										163																										
65										168																										
										173																										
67 68										178 184																										
69										189																										
70										195																										
70										200																										
72										206																										
73										212																										
74										218																										
75										224																										
76										230																										

Source: Adapted from Clinical Guidelines on the Identification, Evaluation, and Treatment of Overweight and Obesity in Adults: The Evidence Repor



Appendix E N.C. Cancer Plan Table of Measures

Measure	Base	eline	2020	Target		
Cancer mortality rate ¹ (2012)	170.5 /	100,000	134.9 /	100,000		
Cancer incidence rate ² (2011)	476.7 /	100,000	431.4 /	100,000		
Lung cancer mortality rate ¹ (2012)	49.9 / 1	00,000	38.5 / 1	00,000		
Lung cancer incidence rate ² (2011)	68.5 / 1	00,000	60.7 / 1	00,000		
Estimated number of homes mitigated for radon from 10/2010 to 03/2013 ³	6,8	386	Increase	by 25%		
Colorectal cancer mortality rate ¹ (2012)	14.3 / 1	00,000	10.1 / 1	00,000		
Colorectal cancer incidence rate ² (2011)	37.8 / 1	00,000	26.4 / 1	00,000		
% adults who had sigmoidoscopy or colonoscopy colorectal screening4 (2012)	70.	6%	81.4% BRFSS			
Breast cancer mortality rate ¹ (2012)	21.4 / 1	00,000	16.8 / 1	00,000		
Stage III and IV breast cancer rate ⁵ (2011)	46.3 / 1	00,000	40.9 / 1	00,000		
% Women over age 50 who had mammograms within the past two years ⁶ (2012)	79.	4%	TBD (75.0% 20	020 Projection)		
Prostate cancer mortality rate ¹ (2012)	21.0 / 1	00,000	13.0 / 100,000			
% men who have talked to health care provider about advantages and disadvantages of PSA test. ⁷ (2012)	31.	6%	Increase	by 10%		
Cervical cancer mortality rate ¹ (2012)	2.0 / 1	00,000	1.3 / 10	00,000		
Cervical cancer incidence rate ² (2011)	7.3 / 10	00,000	6.1 / 10	00,000		
0/ of population area 12.17 vaccinated with 2 deepe LIDV8 (2012)	Females	Males	Females	Males		
% of population ages 13-17 vaccinated with ≥ 3 doses HPV ⁸ (2012)	35.5%	8.6%	57.7%	17.7%		
% Women who had pap tests age 21-659 (2012)	86.	5%	TBD (84.0% 2020 Projection)			
Melanoma cancer mortality rate ¹ (2012)	2.7 / 1	00,000	2.2 / 100,000			
Melanoma cancer incidence rate ² (2011)	21.5 / 100,000 27.9 / 100,000					



2020 Target Methodology:

We used the NC Healthy People 2020 methodology in setting incidence and mortality targets. First, we calculated the average change from 2001 to 2011. Then, we used the average rate of change to project incidence and mortality until 2020. Finally, we took that projection and calculated a 10 percent improvement.

http://www.nciom.org/wp-content/uploads/2011/01/HNC2020-TechReport-final.pdf

Other NC Healthy People 2020 methodologies include using the measures of the best states as goals. The Cancer Plan did this with the HPV measure as recommended by the NC Immunization Branch. Rhode Island had the best 2012 HPV rates for both males and females. Most BRFSS targets were set using the calculated rate of linear change using data from 2000 and 2001 through 2010. The 2012 BRFSS measure was not included in this calculation due to BRFSS methodological changes that do not allow for comparisons of data before 2011 (BRFSS cancer measures mainly occur in even years.). We projected the linear rate of change from the current 2012 BRFSS measure until 2020. This projection also provided our 2020 target measure.

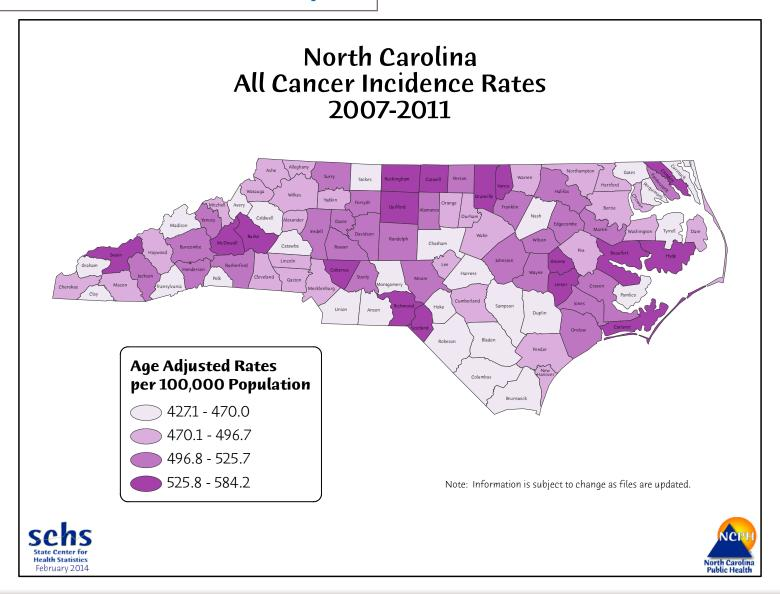
The BRFSS sigmoidoscopy and colonoscopy screening targets were set using the calculated rate of quadratic/curvilinear change using data from 2000 and 2001 through 2010. The 2012 BRFSS measure was not included in this calculation due to BRFSS methodological changes that do not allow for comparisons of data before 2011 (BRFSS cancer measures mainly occur in even years.). We projected the quadratic/curvilinear rate of change from the current 2012 BRFSS measure until 2020. This projection also provided our 2020 target measure.

Sources:

- 1. Statistics and Reports: Cancer. North Carolina Central Cancer Registry. 2012 mortality data. http://www.schs.state.nc.us/data/cancer.cfm
- 2. Statistics and Reports: Cancer. North Carolina Central Cancer Registry. 2011 incidence data. http://www.schs.state.nc.us/data/cancer.cfm
- 3. N.C. Radon Program. http://www.ncradon.org/Home.html
- 2012 BRFSS Survey Results: North Carolina Colorectal Cancer Screening (Age 50+). BRFSS 2012. http://www.schs.state.nc.us/schs/brfss/2012/nc/all/hadsigm3.html
- 5. State Center for Health Statistics, North Carolina Department of Health and Human Services. North Carolina Central Cancer Registry. Special Queries based on Incidence Rates. 2011. http://www.schs.state.nc.us/data/cancer.cfm
- 6. North Carolina Division of Public Health, State Center for Health Statistics. 2012 BRFSS North Carolina: Breast and Cervical Cancer Screening. 2020 projection based on special data query data based on 2000, 2002, and 2004 BRFSS NC: Breast and Cervical Cancer Screening. 2020 projection excluded 2002 outlier data in calculation. http://www.schs.state.nc.us/schs/brfss/2012/nc/all/topics.html#wh. 2020 target is not determined due to recently changed recommendations.
- 7. North Carolina Division of Public Health, State Center for Health Statistics. Special data query based on 2012 BRFSS Survey Results: North Carolina Prostate Cancer Screening (Males, Age 40+) http://www.schs.state.nc.us/SCHS/brfss/2012/nc/all/topics.html#pcs
- 8. 2012 National Immunization Survey -Teen Vaccination Coverage Table Data. Centers for Disease Control. http://www.cdc.gov/vaccines/imz-managers/coverage/nis/teen/data/tables-2012.html Immunization target measures set using best state method, Rhode Island (2012 data), according to a standard used in NC Immunization Branch based on 3/28/14 phone conversation with Amy Grimshaw. They set a 90% goal when a vaccine is required.
- 9. North Carolina Division of Public Health, State Center for Health Statistics. Special data query based on 2012 BRFSS Survey Results: North Carolina Breast and Cervical Cancer Screening. http://www.schs.state.nc.us/schs/brfss/2012/nc/all/topics.html#wh. 2020 target is not determined due to recently changed recommendations

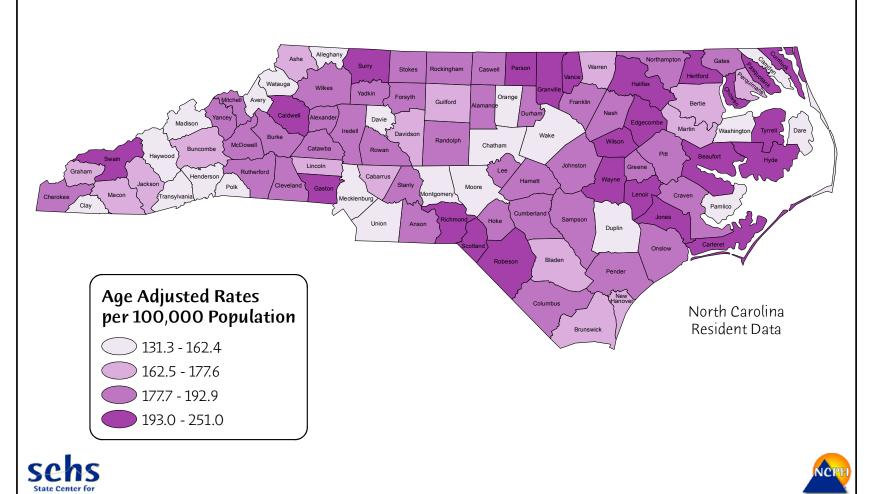


Appendix F **North Carolina Cancer Maps**



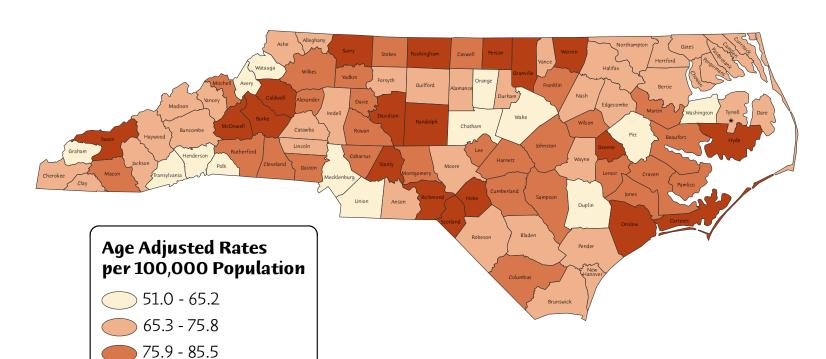


North Carolina All Cancer Mortality Rates 2008-2012





North Carolina Lung Cancer Incidence Rates 2007-2011



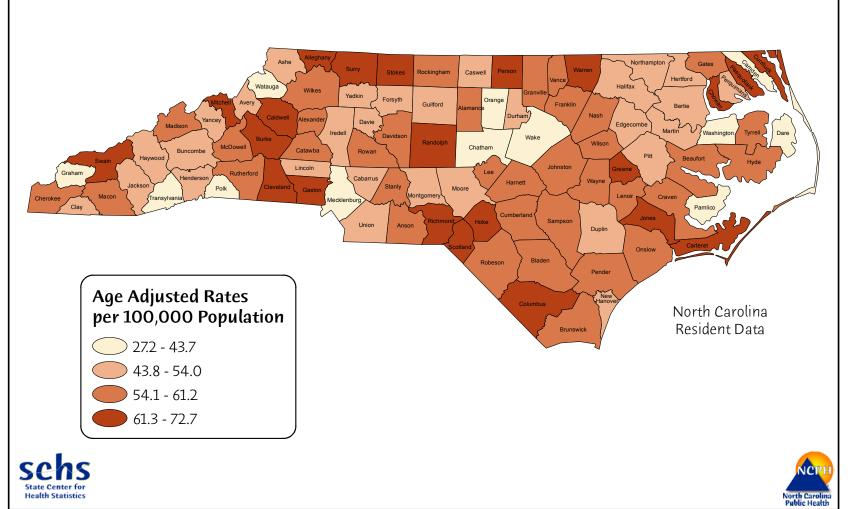
Note: Information is subject to change as files are updated.

Health Statistics February 2014 85.6 - 112.5



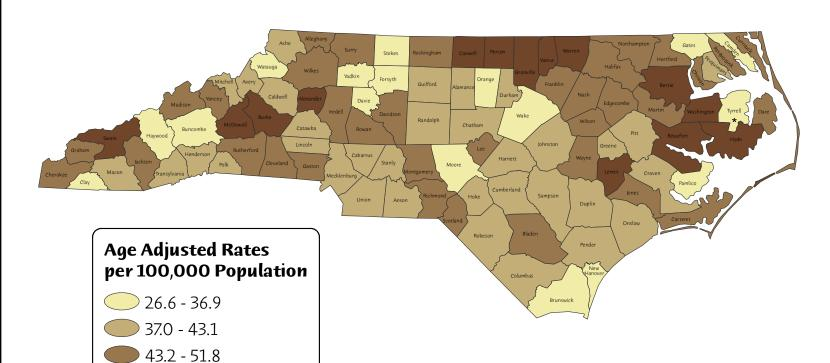


North Carolina Lung Cancer Mortality Rates 2008-2012





North Carolina Colon Cancer Incidence Rates 2007-2011



*Rates based on small numbers (fewer than 16 cases)

are unstable and should be interpreted with caution.

Note: Information is subject to change as files are updated.

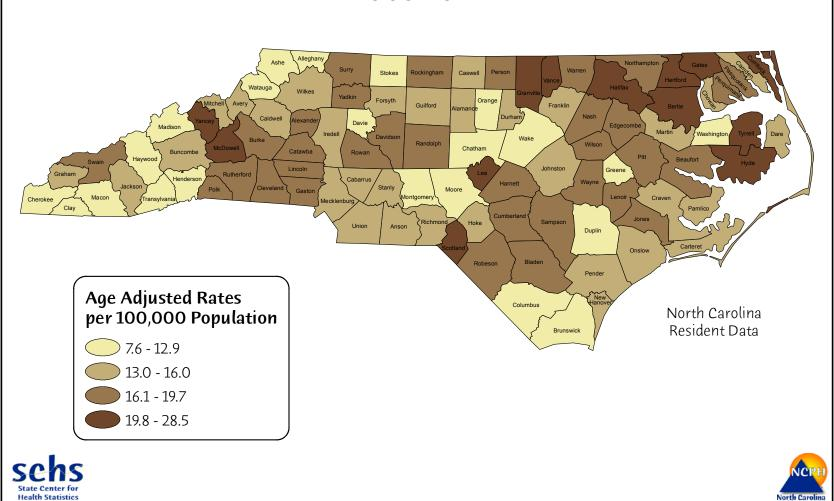
Sens State Center for Health Statistics February 2014



51.9 - 67.5

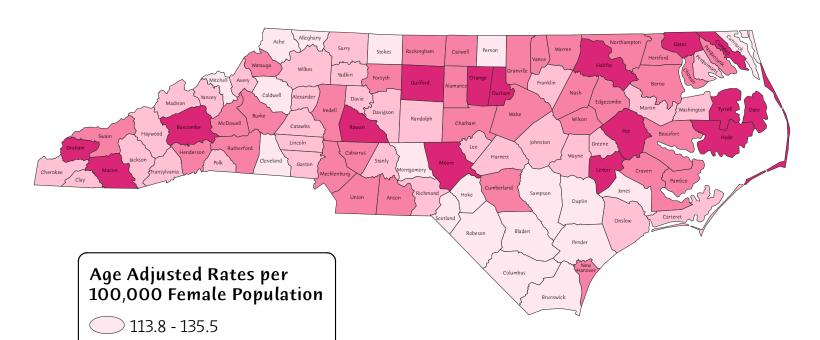


North Carolina Colon Cancer Mortality Rates 2008-2012





North Carolina Female Breast Cancer Incidence Rates 2007-2011



Note: In situ cases are included. Information is subject to change as files are updated.



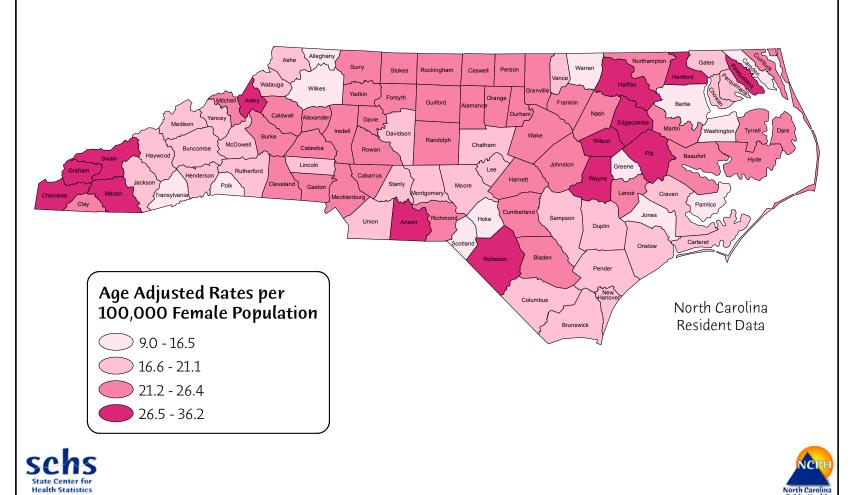


135.6 - 152.4 152.5 - 169.9

170.0 - 216.4

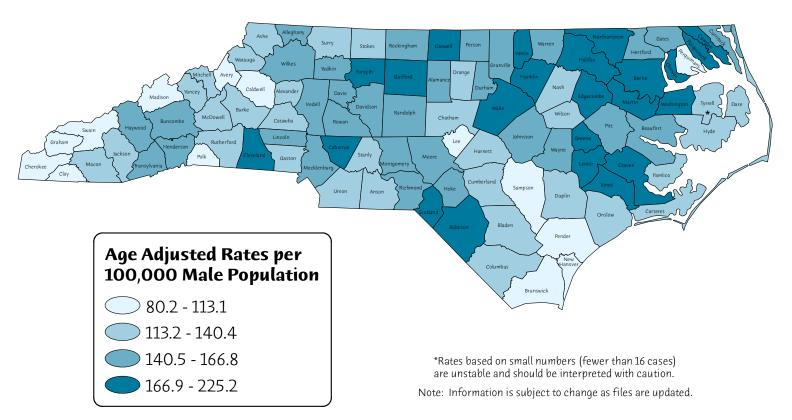


North Carolina Breast Cancer Mortality Rates 2008-2012





North Carolina Prostate Cancer Incidence Rates 2007-2011

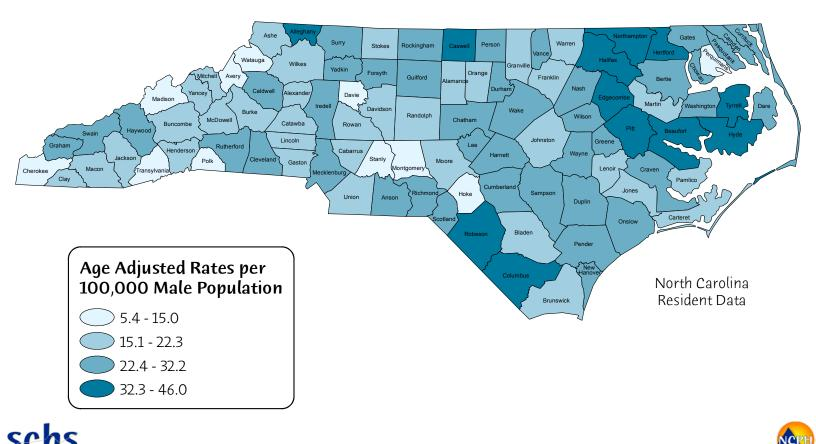








North Carolina Prostate Cancer Mortality Rates 2008-2012





Appendix G Glossary

Behavioral Risk Factor Surveillance System (BRFSS) is a randomized telephone survey of state residents, aged 18 and older in households with telephones, that captures the health behavior and preventive health practices related to the leading causes of death or disability.

Cancer, also called malignancy, is a term for diseases in which abnormal cells divide without control and can invade nearby tissues. Cancer cells can also spread to other parts of the body through the blood and lymph systems. There are several main types of cancer. Carcinoma is a cancer that begins in the skin or in tissues that line or cover internal organs. Sarcoma is a cancer that begins in bone, cartilage, fat, muscle, blood vessels, or other connective or supportive tissue. Leukemia is a cancer that starts in blood-forming tissue, such as the bone marrow, and causes large numbers of abnormal blood cells to be produced and enter the blood. Lymphoma and multiple myeloma are cancers that begin in the cells of the immune system. Central nervous system cancers are cancers that begin in the tissues of the brain and spinal cord. (National Cancer Institute)

Care and treatment include diagnosis of the disease and prompt treatment. Cancer treatment and care consists of timely completion of the diagnostic evaluation of the tumor and related areas and prompt implementation of evidence-based treatments including management of treatment side effects. Since cancer care may involve a combination of surgery, chemotherapy and radiation, it is best treated by a multi-disciplinary team of medical, surgical and radiation oncologists.

Cultural competence refers to an ability to interact effectively with people of different cultures and socio-economic backgrounds, particularly in the context of human resources, non-profit organizations, and government agencies whose employees work with persons from different cultural/ethnic backgrounds. Cultural competence comprises four components: (a) awareness of one's own cultural worldview, (b) attitude towards cultural differences, (c) knowledge of different cultural practices and worldviews and (d) cross-cultural skills. Developing cultural competence results in an ability to understand, communicate with and effectively interact with people across cultures.¹⁶

Disparity population refers to groups of people who are unequal as in age, race, sex, education, social economic status, geography, etc. Cancer rates for diagnosis, treatment and mortality vary among different population groups. Identifying population groups and determining the factors that cause disparities in cancer rates are key to reducing these rates.



Early detection includes screening assessments to detect disease at an early stage when treatment can be most effective. Early detection screenings for cancer include: Pap tests for cervical cancer, mammograms for breast cancer, FIT, FOBT, sigmoidoscopy and colonoscopy for colorectal cancer, and prostate-specific antigen (PSA) and/or digital rectal examination (DRE) for prostate cancer. Screening tests can be provided to large groups of people, one at a time.

Evidence-based is a process for making decisions about a program, practice or policy that is grounded in the best available research evidence and informed by experiential evidence from the field and relevant contextual evidence.

Food deserts are defined as urban neighborhoods and rural towns without ready access to fresh, healthy and affordable food. The lack of access contributes to a poor diet and can lead to higher levels of obesity and other diet-related diseases.

Health Disparity is the difference in the incidence, prevalence, mortality and survival of a disease and the related adverse health conditions that exist among specific population groups.

Health Equity occurs when every person has the opportunity to attain his or her full health capability and no one is disadvantaged from achieving this capability because of his or her social position or other socially determined circumstance.

Incidence Rate is the rate at which new cases of a disease are occurring in a population.

Morbidity is a measurement of ill health.

Mortality Rate is a measurement of death in a population.

Palliative care begins at the time of diagnosis and specializes in the relief of pain, symptoms and stress of serious disease. The goal is to prevent and relieve suffering and to improve the quality of life for patients of all ages and their families and loved ones. Palliative care helps to make patients more comfortable at every stage of the disease – from time of diagnosis, throughout survivorship and at end of life

Prevalence rate is the proportion of a population that has a disease or health characteristic at a given point in time, including both new and previously diagnosed cases. It is a snapshot of all the people who have a disease at that one moment.

Primary prevention is aimed at preventing the occurrence of disease and promoting health. Primary prevention of cancer includes healthy eating habits, regular physical activity, smoking cessation, and reducing exposure to secondhand smoke. Evidence shows that the risk of breast, colorectal and prostate cancers may be increased when individuals are overweight or obese.



Social Determinants of Health are life-enhancing resources, such as food supply, housing, economic and social relationships, transportation, education and health care, whose distribution across populations effectively determines length and quality of life.

Survivorship focuses on improving the quality of health and life of a person with a disease until the end of life. It covers the physical, psychosocial and economic issues of a disease, beyond the diagnosis and treatment phases. In cancer, survivorship may include issues related to the accessibility of healthcare and follow-up treatment, continued effects of treatment, additional cancers and quality of life. Family members, friends, and caregivers play an important role in the survivorship experience.



Appendix H North Carolina Cancer Plan Contributors



Thomas Shea. M.D.. Chair

Associate Director for Outreach U.N.C Lineberger Comprehensive Cancer Center

N.C. Oncology Society Representative

Morgan Daven, Co-Chair

Senior Director, Primary Care Systems, American Cancer Society, South Atlantic Division

American Cancer Society Representative

Members:

Adesola Awomolo, M.D.

New Hanover Regional Medical Center Physicians Group, Oncologist

Old North State Medical Society Representative

Honorable Tamara Barringer

N.C. Senate Representative

Renee Batts

Associate Director Allied Health N.C. Community College System Representative

Jennifer Bock

Cancer Survivor Representative

W. Gordon Cole

Cancer Survivor Representative

Honorable Don Davis

N.C. Senate Representative

Honorable Nelson Dollar

N.C. House of Representatives Representative

Frederick L. Greene, M.D.

Medical Director of Cancer Data Services Levine Cancer Institute

At-Large Member

Karen M. Grogan, R.N., M.H.A.

Executive Director

Mission Hospital Cancer and Infusion Services

N.C. Hospital Association Representative

Julie S. Gupton, Ph.D.

Cancer Survivor Representative

Bill Jollie

Cancer Survivor Representative

Honorable Bert Jones

N.C. House of Representatives Representative

Chase Jones

Cancer Survivor

Vs. Cancer Foundation

At-Large Member

Honorable Susan Martin

N.C. House of Representatives Representative

Christina Minard

Allied Health Consultant

N.C. Department of Public Instruction Representative

Sandra J. Newton, M.D., R.Ph.

Regional Medical Director

Blue Cross Blue Shield North Carolina

Medical Directors of NC Association of Health

Plans Representative

Steven Patierno, Ph.D.

Deputy Director

Duke Cancer Institute Representative

Ruth Petersen, M.D., M.P.H.

Chronic Disease and Injury Section Chief Division of Public Health

N.C. Department of Health and Human Services Representative

Candace Prusiewicz, Ph.D.

Industrial Hygiene Consultant

N.C. Department Environment and Natural Resources Representative

Robert "Chuck" Rich. M.D.

Medical Director

Community Care of the Lower Cape Fear

Primary Care Physician Representative

Cathy Coggins Rimmer

Director of Cancer Registry Novant Health Forsyth Medical Center

Association of N.C. Cancer Registrars

Representative



Wanda Williams Robinson

Health Director

Sampson County Health Department

N.C. Local Health Directors Association Representative

John Spangler, M.D.

Professor of Family Medicine

Wake Forest School of Medicine Representative

Karyn Stitzenberg, M.D., M.P.H.

Assistant Professor of Surgery Cancer Control Program

U.N.C. School of Medicine Representative

John E. Skvarla, III

Secretary, Department of Environment and Natural Resources

Ex-Offico

JoAnne P. Smith, R.N.

Oncology Nurse

N.C. Nurses Association Representative

Honorable Jeff Tarte

N.C. Senate Representative

Diane Torrent

Cancer Survivor Representative

Jan Wong, M.D.

Professor of Surgical Oncology

East Carolina University, Brody School of Medicine

At-Large Member

Mark Yoffe. M.D.

Oncologist

Cancer Centers of North Carolina

N.C. Medical Society Representative

Emmanuel Zervos. M.D.

Professor and Chief

Division of Surgical Oncology

E.C.U., Brody School of Medicine Representative

Debi Nelson, M.A.Ed.

Executive Staff

N.C. Cancer Prevention and Control Branch

North Carolina Advisory Committee on Cancer Coordination and Control Subcommittees

Prevention Subcommittee

Bill Jollie, Co-Chair

Deborah "Hutch" Allen, Co-Chair

Adesola Awomolo

Diane Beth

Jordon Bostic

Robert S. Cline

Angela M. Esteva

Neasha Graves

Sally Herndon

Anita Holmes

Amadou Jallow

Anna P. Jones

mina i. ooi

Bert Jones

Mike Lunsford

Deborah Maver

Christina Minard

Neda Padilla

Ruth Petersen

Kathv Pollak

William S Robinson

Laura Wallenta

Fred Wvand

Cancer Prevention and Control Branch Staff

Pat Cannon Shannon DuPree

Kelcv Walker

Early Detection Subcommittee

Cathy Rimmer, Co-Chair

Nadine Barrett, Co-Chair

Joni Aldrich

Mary Anderson

Latanja Avery

Molly Black

Tim Carney

Pat Curl

Jenni Danai

Morgan Daven

Dusty Donaldson

Phil Harris

Leigh Hayden

M.J. (Susie) Lavender

Suzanne Lea

Maria K. Long

Schatzi H. McCarthy

Peggy Messick

Bruce Thoreson

Suzanne Tompkins

Diane Taylor Torrent

Brenda Stone-Wiggins

Emmanuel Zervos

Cancer Prevention and Control Branch Staff

Megan Bolejack Dianah Bradshaw

Lakeisha Johnson



Care and Treatment Subcommittee

Karen Grogan, Co-Chair Steve Patierno, Co-Chair

Sohrab Ali

Joni Aldrich

Tara Ballard

Gordon Cole

Cora Davis

Devi Desai

Frederick Greene

Darrell Luke Holland

Mike Lawing

John Lloyd

Melanie Lutz

Robert Kimbrough

Loreal Massiah

Nicolle Miller

Karyn Stitzenbergz

Lidia Tiller

Robbie Tilley

Jan Wong

Jeannine Woody

Cancer Prevention and Control Branch Staff

Vicki Deem Linda Rohret

Evaluation, Surveillance, and Research Subcommittee

Leigh Hayden, Co-Chair Chandrika Rao, Co-Chair

Mary Anderson

Jordan Bostic

Timothy Jay Carney

Garv Leung

Soundarya Radhakrishnan

Brenda Stone-Wiggins

Cancer Prevention and Control Branch Staff

Robert Albury

Terence Fitz-Simons

Kunuwo Fokong

Legislation Subcommittee

Christine Weason, Co-Chair

Tamara Barringer

Christine Liu

Dusty Donaldson

Adelaide Gay

Chase Jones

Jim Martin

Curtis McDonald

Candace Prusiewicz

Sharon Rhyne

Jean Sellers

Thomas Shea

Jeff Tarte

Cancer Prevention and Control Branch Staff

Debi Nelson

Writing Groups

Care and Treatment Writing Group

Sohrab Ali

Renee Batts

Suzanne Carroll

Frederick Greene

Karen Grogan

Darrell Luke Holland

John Lloyd

Loreal Massiah

Nicolle Miller

Steve Patierno

Soundarya Radhakrishnan

Karyn Stitzenberg

Jan Wong

Cancer Prevention and Control Branch Staff

Vickie Deem

Terence Fitz-Simons

Linda Rohret

Colorectal Cancer Prevention Writing Group

Fred Baker

Kathy Bowman

Gordon Cole

Stan Fuller

Thomas Grote

Julie Lanford

Dan Murphy

Julie Pope

Heather Shearer

Marti Wolfe

Cancer Prevention and Control Branch Staff

Linda Rohret

Lung Cancer Prevention Writing Group

Catherine Blankenship

Dusty Donaldson

Sally Herndon

Heather Hooper

Mike Lunsford

Shawn Price

Robert Sweetman

Cancer Prevention and Control Branch Staff

Megan Bolejack

Lakeisha Johnson



Prostate Cancer Prevention Writing Group

LaMisha Banks Bill Robinson Jonathan Taylor Bruce Thoreson

Cancer Prevention and Control Branch Staff

Kelcy Walker

Womens Cancer Writing Group

Noel T. Brewer Nancy Demore Michelle Metscher Stephanie Robertson Schatzi H. McCarthy Valarie Worthy Jan H. Wong

Cancer Prevention and Control Branch Staff

Pat Cannon Vicki Deem Jasmine Hawthorne Shannon DuPree

N.C. Comprehensive Cancer Control Plan Editors

Edna R. Hensey Betsy Randall-David

Cancer Information

N.C. Department of Health and Human Services

NC Division of Public Health

Cancer Prevention and Control Branch

5505 Six Forks Road Raleigh, NC 27609 (Office) 919-707-5300 | (Fax) 919-870-4812

http://publichealth.nc.gov/chronicdiseaseandinjury









State of North Carolina | Pat McCrory, Governor
Department of Health and Human Services | Aldona Z. Wos, M.D., Secretary
www.ncdhhs.gov

N.C. DHHS is an equal opportunity employer and provider.